

Current level of influenza activity: Circulation at low levels. Trend: Decreasing Confirmed cases since 2018 week 40: 2,271 (99.5% influenza A and 0.5% influenza B. Of influenza A cases, 56.9% were A(H1N1)pdm09, 13.4% were A(H3) and 29.8% were untyped)

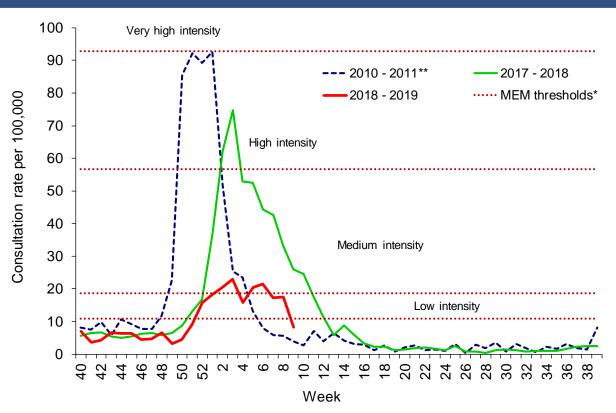
Key points – Wales

Surveillance indicators suggest that influenza is circulating in Wales.

The sentinel GP consultation rate for influenza-like illness (ILI) has decreased to baseline levels during week 09 (ending 03/03/2019), although influenza continues to be confirmed in patients with ILI, particularly those attending hospitals. Influenza was the most commonly detected cause of Acute Respiratory Infection (ARI) in hospital and non-sentinel GP patients, with 132 confirmed cases. Influenza A(H3N2) was dominant during week 09, although A(H1N1)pdm09 remains dominant for the season overall. Other causes of ARI, including rhinovirus, coronavirus, adenovirus, human metapneumovirus, parainfluenza and RSV also continue to be detected.

- The Sentinel GP consultation rate for influenza-like illness (ILI) in Wales during week 09 was 8.2 consultations per 100,000 practice population. The consultation rate was highest in patients aged 35-44 years (14.7 per 100,000 practice population) (Table 1).
- The ILI consultation rate decrased compared to week 08 (17.5 per 100,000), and has now returned to baseline levels (Figure 1). Based on sentinel ILI consultation data from 2010 to 2018, an average influenza season in Wales lasts 14 weeks and 2019 week 09 was the 10th and last week of the season.
- The total number of consultations with Out of Hours (OOH) doctors in Wales reported to Public Health Wales during week 09 was 10,620. The proportion of respiratory-related consultations with OOH doctors decreased from 20.2% to 18.6% (Figure 5). The percentage of calls to NHS Direct Wales which were 'influenza-related' (cold/flu, cough, fever, headache and sore throat) during week 09 decreased to 14.5% (Figure 6).
- Seven surveillance samples from patients with ILI, collected by sentinel GPs during week 09, had been received by Public Health Wales Microbiology as at 06/03/3019, one sample tested positive for human metapneumovirus, one sample tested positive for coronavirus and five samples were negative for all routinely tested respiratory pathogens (Figure 3).
- During week 09, 512 specimens were received and tested by Public Health Wales Microbiology from hospitalised and non-sentinel GP patients with acute respiratory symptoms. The following numbers of patients tested positive: 48 influenza A(H1N1)pdm09, 55 influenza A(H3N2), 29 influenza A (not typed), 56 for rhinovirus, 28 for coronavirus, 24 for adenovirus, 20 for human metapneumovirus, 13 for parainfluenza, 12 for RSV, nine for enterovirus and two for mycoplasma (Figure 4). The proportion of samples from hospital patients positive for influenza decreased to 25.8%.
- During week 09, four outbreaks of acute respiratory illnesses (ARI) were reported to Public Health Wales Health Protection teams, all four outbreaks were in a hospital and all four were confirmed as influenza (not typed).
- At the end of week 09, uptake of influenza vaccine was: 68.2% in those aged 65 year and older, 43.7% in patients aged six months to 64 years at clinical risk, and 49.2% in children aged two and three years. In the 1,373 primary schools visited so far as part of the universal childhood influenza programme, uptake was 70.6%.





* The Moving Epidemic Method has been adopted by the European Centre for Disease Prevention and Control to calculate thresholds for GP ILI consultations for seasonally expected influenza activity in a standardised approach across Europe. The threshold calculated for Wales ILI consultation rates is 10.8 per 100,000. MEM thresholds used in this chart are based on influenza from 2010-11 to 2017-18 seasons.

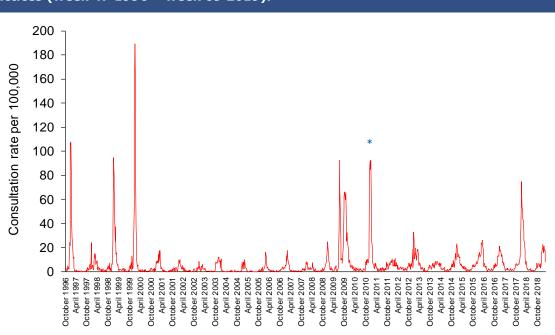


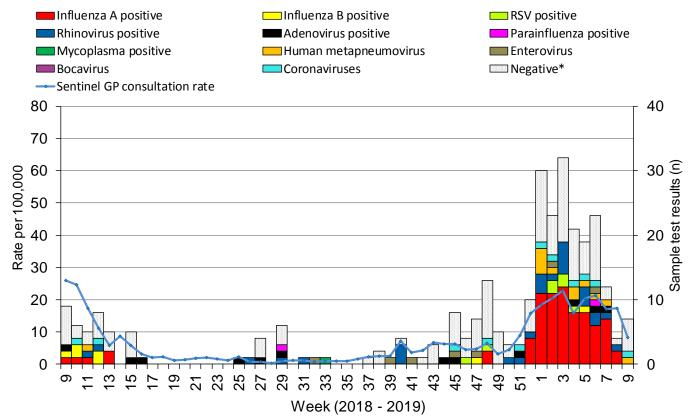
Figure 2. Clinical consultation rate per 100,000 practice population in Welsh sentinel practices (week 47 1996 – week 09 2019).

* Reporting changed to Audit+ surveillance system

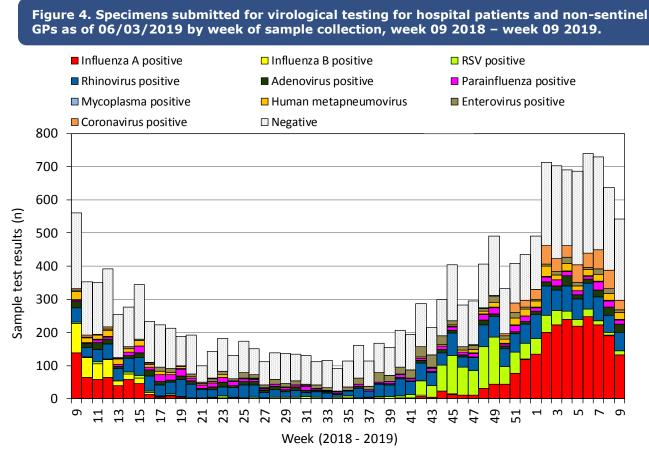
Table 1. Age-specific consultations (per 100,000) for influenza in Welsh sentinel practices, week 04 – week 09 2019 (as of 06/03/2019).

Age						
group	4	5	6	7	8	9
< 1	0.0	0.0	0.0	0.0	0.0	0.0
1 - 4	43.1	37.0	6.2	12.4	6.2	0.0
5 - 14	4.6	20.7	9.2	4.6	2.3	0.0
15 - 24	8.5	17.1	27.7	8.5	23.5	6.4
25 - 34	21.9	29.9	15.9	17.9	25.9	10.0
35 - 44	27.3	25.2	46.2	27.3	23.1	14.7
45 - 64	18.6	22.3	27.9	29.8	24.2	14.0
65 - 74	4.3	8.6	15.1	6.5	6.5	4.3
75+	10.1	10.1	2.5	10.1	10.1	2.5
Total	15.7	20.4	21.4	17.2	17.5	8.2

Figure 3. Specimens submitted for virological testing by sentinel GPs as of 06/03/2019, by week of sample collection, week 09 2018 - week 09 2019.



* Tested negative for influenza, adenovirus, rhinovirus, RSV, parainfluenza, mycoplasma, human metapneumovirus, enterovirus, bocavirus and coronaviruses.

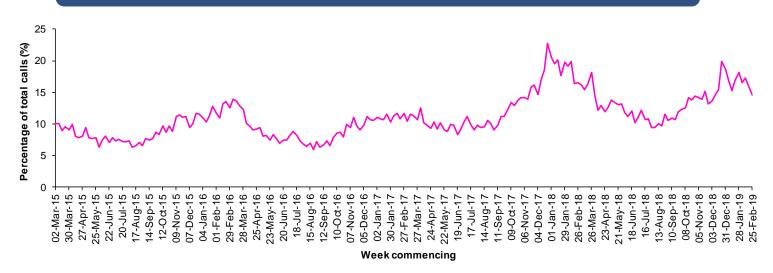


Combined data for tests carried out in Public Health Wales Microbiology: Cardiff laboratory, provided by Public Health Wales Microbiology Cardiff Specialist Virology Centre.

Out of Hours consultations and calls to NHS Direct Wales

Figure 5. Weekly total consultations to Out of Hours services in Wales and numbers of respiratory-related diagnoses (as of 06/03/2019). Total OOH consultations Respiratory-related OOH consultations —% of consultations respiratory related 25000 100 20000 80 Consultations (n) of consultations 15000 60 10000 40 % 5000 20 0 0 06/03/2016 17/04/2016 29/05/2016 02/10/2016 03/03/2019 0/07/2016 21/08/2016 .3/11/2016 5/12/2016 07/01/2018 8/02/2018 01/04/2018 .3/05/2018 24/06/2018 05/08/2018 6/09/2018 20/01/2019 05/02/2017 30/04/2017 11/06/2017 23/07/2017 03/09/2017 5/10/2017 6/11/2017 28/10/2018 09/12/2018 19/03/2017 4

Figure 6. Influenza related calls to NHS Direct Wales¹ (as a percentage of total calls) from week 09 2015 - week 09 2019 (as of 03/03/2019).



¹ Data supplied by Health Statistics and Analysis Unit, Welsh Government. Flu related calls are the sum of calls recorded as 'cold/flu', 'cough', 'headache', 'fever' and 'sore throat'. Following changes to the NHS Direct calls system, including the start of the 111 pilot, there has been a change in the way in which denominator data are calculated for this chart, NHS Direct Wales now count the total number of nurse triaged calls (ie calls which could have symptom data recorded against them), note that 111 includes out-of-hours calls.

Influenza Vaccine Uptake in Wales

Table 2. Uptake of influenza immunisations in GP Practice patients, school children andNHS staff in Wales 2018/19 (as of 05/03/2019).

Influenza immunisation uptake in the 2018/19 season					
People aged 65y and older	68.2%				
People younger than 65y in a clinical risk group	43.7%				
Children aged two & three years	49.2%				
Children aged four to ten years*	70.6%				
NHS staff	51.9%				
NHS staff who have direct patient contact	53.5%				

* In school sessions carried out so far.

The end of season report Influenza in Wales 2017/18 is available to download and contains a full breakdown of vaccination uptake amongst eligible groups.

Link to report: http://www.wales.nhs.uk/sites3/page.cfm?orgid=457&pid=55714

Key points – Influenza activity in the UK and Europe

- As of week 08, influenza continued to circulate in the community with activity at low intensity. Influenza GP consultations decreased in <u>Scotland</u> to 21.0 per 100,000 and decreased in <u>Northern</u> <u>Ireland</u> to 11.1 per 100,000, and remains below baseline activity in both countries. The weekly ILI GP consultation rate in England reported through the RCGP system decreased to 15.7 per 100,000 but remains above the MEM threshold for baseline activity (13.1 per 100,000). The weekly ILI consultation rate through the GP In Hours Syndromic Surveillance system was at 10.6 per 100,000 during week 08.
- During week 08, 49 samples tested positive for influenza (36 influenza A(H1N1)pdm09), 9 influenza A(H3), three influenza A(not subtyped) and one influenza B) through the UK GP sentinel swabbing scheme. Of the 3,148 respiratory test results reported through Public Health England's DataMart scheme, there were 669 (21.3%) positive for influenza (175 influenza A(H1N1)pdm09, 255 influenza A(H3) and 239 influenza A(unknown subtype)). UK summary data are available from the Public Health England National Influenza Report.
- The WHO and the European Centre for Disease Prevention and Control (ECDC) reported that as of week 08, influenza activity is widespread throughout the WHO European Region. During week 08, a total of 2,682 sentinel specimens were tested for influenza, 1,325 (49.4%) of which were positive (738 influenza A(H1N1)pdm09, 362 influenza A(H3N2), 216 influenza A not subtyped and nine influenza B). For more information on European level influenza surveillance see Flu News Europe: http://www.flunewseurope.org/

World update

- The WHO reported on 04/03/19 that in the temperate zones of the northern hemisphere, influenza activity continued to increase. In the temperate zones of the southern hemisphere, influenza activity remained at inter-seasonal levels. Worldwide, seasonal influenza subtype A accounted for the majority of influenza detections.
- Based on FluNet reporting (as of 01/03/2019), during the time period from 04/02/19 17/02/19, National Influenza Centres and other national influenza laboratories from 115 countries, areas or territories reported influenza surveillance data. The WHO Global Influenza Surveillance and Response System laboratories tested more than 220,347 specimens during that time period, 74,302 were positive for influenza viruses, of which 73,225 were typed as influenza A (19,600 influenza A(H1N1)pdm09, 10,447 influenza A(H3N2) and 43,178 influenza A(not subtyped)) and 1,077 influenza B (of the characterised influenza B viruses 82 belonged to the B-Yamagata lineage and 231 to the B-Victoria lineage).

Source: WHO influenza update: http://www.who.int/influenza/surveillance_monitoring/updates/en/

Update on influenza activity in North America

The USA Centers for Disease Control and Prevention (CDC) report that during week 08 (ending 23/02/19) influenza activity remains elevated in the United States. Nationally, 93,220 (13.5%) out of 688,818 specimens have tested positive for influenza since week 40, of these positives 89,676 (96.2%) were influenza A and 3,544 (3.8%) were influenza B. Further characterisation has been carried out on 44,359 specimens by public health laboratories, and 20,866 tested positive for influenza, 20,371 (97.6%) were influenza A (14,101 influenza A(H1N1)pdm09 (72.8%), 5,272 influenza (H3N2) (27.2%), and subtyping was not performed on 998 specimens) and 495 influenza B (2.4%).

Source: CDC Weekly US Influenza Surveillance Report http://www.cdc.gov/flu/weekly/

• The Public Health Agency of Canada reported that during week 08, influenza activity remained similar, or increased slightly, compared to last week. During week 08 the percentage of visits to healthcare professionals that were due to ILI was 1.2%, this is low compared to previous seasons. The percentage of tests positive for influenza remained at 17.9% in week 08. **Source:** Public Health Agency of Canada

https://www.canada.ca/en/public-health/services/diseases/flu-influenza/influenza-surveillance/weekly-influenza-reports.html

Middle East respiratory syndrome coronavirus (MERS-CoV) – latest update from WHO and ECDC

- On 04/03/19 WHO reported eight additional cases of Middle East Respiratory Syndrome coronavirus (MERS-CoV) in Oman. Globally, 2,357 laboratory confirmed cases of human infection with MERS-CoV, including 820 associated deaths, have officially been reported to WHO since September 2012. Source: WHO Global Alert and Response website: <u>http://www.who.int/csr/don/archive/year/2019/en/</u>
- The majority of the MERS cases continue to be reported from the Middle East, and specifically from Saudi Arabia. Rapid risk assessments of the situation from ECDC, which contain epidemiological updates and advice for travellers and healthcare workers, are available from: <u>https://ecdc.europa.eu/en/middle-east-respiratory-syndrome-coronavirus</u>
- Further updates and advice for healthcare workers and travellers are available from WHO: <u>http://www.who.int/emergencies/mers-cov/en/</u> and from NaTHNaC: https://travelhealthpro.org.uk/news/237/mers-cov-update-travelhealthpro-country-pages

Human infection with avian influenza A(H7N9), China – latest update from WHO

- The latest WHO Influenza at Human-Animal Interface summary (22/01/2019 to 12/02/2019) reports that no new cases of avian influenza A(H7N9) were reported and the risk assessment has not changed. Since February 2013, a total of 1,567 laboratory-confirmed cases of human infection with avian influenza A(H7N9), including at least 615 deaths, have been reported: http://www.fao.org/ag/againfo/programmes/en/empres/H7N9/Situation_update.html
- The risk of international spread of avian influenza A(H7N9) is considered to be low at present. However, it is important that clinicians are aware of the possibility of human infection with animal influenza, in persons presenting with severe acute respiratory disease, while travelling or soon after returning from an area where avian influenza is a concern. Updates are available from the WHO Global Alert and Response website: <u>http://www.who.int/csr/don/en/</u>

Links:

Public Health Wales influenza surveillance webpage: http://www.publichealthwales.org/flu-activity **GP Sentinel Surveillance of Infections Scheme:** http://www.wales.nhs.uk/sites3/page.cfm?orgid=457&pid=27918 NICE influenza antiviral usage guidance: http://www.nice.org.uk/Guidance/TA158 Wales influenza information: http://www.wales.nhs.uk/sitesplus/888/page/43745 England influenza surveillance: https://www.gov.uk/government/collections/seasonal-influenza-guidance-data-and-analysis Scotland influenza surveillance: http://www.hps.scot.nhs.uk/resp/seasonalinfluenza.aspx Northern Ireland influenza surveillance: http://www.publichealth.hscni.net/directorate-public-health/health-protection/influenza European Centre for Communicable Disease: http://ecdc.europa.eu/ European influenza information: http://flunewseurope.org/ Advice on influenza immunisation (for NHS Wales users) http://nww.immunisation.wales.nhs.uk/home

For further information on this report, please email Public Health Wales using: <u>surveillance.requests@wales.nhs.uk</u>