Public Health Wales CDSC Weekly Influenza & Acute Respiratory Infection Surveillance Report



Wednesday 13th February 2019 (covering week 06 2019)

Current level of influenza activity: Influenza is circulating at medium levels

Trend: Stable

Confirmed cases since 2018 week 40: 1,653 (99.7% influenza A and 0.3% influenza B. Of influenza A cases, 61.9% were A(H1N1)pdm09, 7.5% were A(H3) and 30.6% were untyped)

Key points – Wales

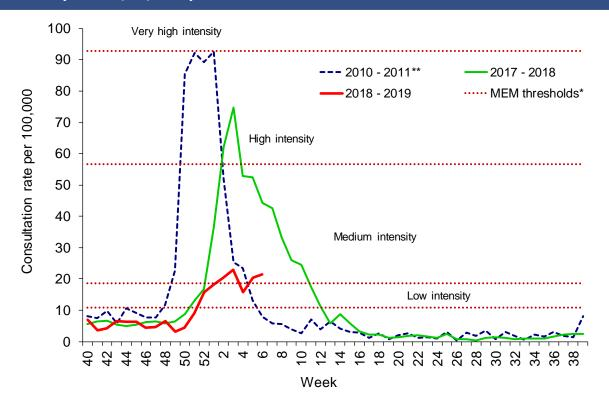
Surveillance indicators suggest that influenza is circulating in Wales.

The sentinel GP consultation rate for influenza-like illness (ILI) remained stable during week 06 (ending 10/02/2019) at medium intensity levels. Influenza was the most commonly detected cause of Acute Respiratory Infection (ARI) in hospital and non-sentinel GP patients, with 250 confirmed cases. Influenza A(H1N1)pdm09 is currently dominant. A small number of influenza A(H3N2) cases have also been confirmed in recent weeks. Other causes of ARI, including rhinovirus, coronavirus and RSV continue to be detected in addition to influenza.

- The Sentinel GP consultation rate for influenza-like illness (ILI) in Wales during week 06 was 21.4 consultations per 100,000 practice population. The consultation rate was highest in patients aged 35-44 years (46.2 per 100,000 practice population) (Table 1).
- The ILI consultation rate increased slightly compared to week 05 (20.4 per 100,000) and remains above the medium level intensity threshold (18.6 per 100,000) (Figure 1), although it still remains lower than the seasonal peak seen in week 03. Based on sentinel ILI consultation data from 2010 to 2018, an average influenza season in Wales lasts 14 weeks and 2019 week 06 was the 7th week of the season.
- The total number of consultations with Out of Hours (OOH) doctors in Wales reported to Public Health Wales during week 06 was 11,593. The proportion of respiratory-related consultations with OOH doctors decreased to 20.6% from 21.7% (Figure 5). The percentage of calls to NHS Direct Wales which were 'influenza-related' (cold/flu, cough, fever, headache and sore throat) during week 06 decreased to 16.6% (Figure 6).
- Twenty surveillance samples from patients with ILI, collected by sentinel GPs during week 06, had been received by Public Health Wales Microbiology, four samples tested positive for influenza A(H1N1)pdm09 (a patient aged 45-64 years and a two patients aged 75 years and older from South East Wales, and a patient aged 25-34 years from North Wales), one sample for influenza A(H3) (a patient aged 15-24 years from Mid Wales), one sample for rhinovirus, one sample for both rhinovirus and parainfluenza, one sample for adenovirus, one sample for human metapneumovirus, one sample for coronavirus and 10 samples were negative for all routinely tested respiratory pathogens (Figure 3).
- During week 06, 706 specimens were received and tested by Public Health Wales Microbiology from
 hospitalised and non-sentinel GP patients with acute respiratory symptoms. The following numbers of
 patients tested positive: 115 influenza A(H1N1)pdm09, 32 influenza A(H3N2), 103 influenza A (not
 typed), 77 for rhinovirus, 44 for coronavirus, 23 for RSV, 18 for human metapneumovirus, 13 for
 adenovirus, eight for enterovirus, eight for parainfluenza and three for mycoplasma (Figure 4). The
 proportion of samples from hospital patients positive for influenza increased to 35.4%.
- During week 06, five outbreaks of an acute respiratory illnesses (ARI) were reported to the Public Health Wales Health Protection team, three outbreaks were in hospitals, one in a residential home and one in a school/nursery, all were confirmed as influenza (untyped).
- At the end of week 06, uptake of influenza vaccine was: 68.0% in those aged 65 year and older, 43.2% in patients aged six months to 64 years at clinical risk, and 48.6% in children aged two and three years. In the 1,296 primary schools visited so far as part of the universal childhood influenza programme, uptake was 69.9%.

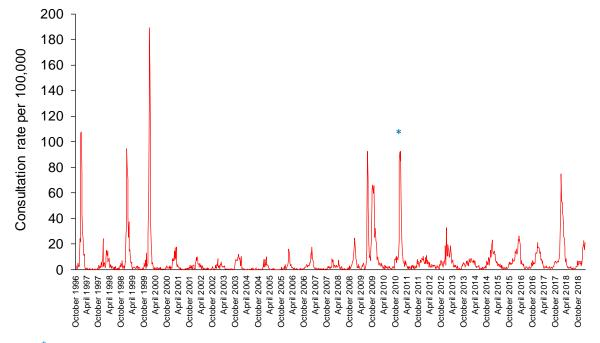
Influenza activity in Wales

Figure 1. Clinical consultation rate per 100,000 practice population in Welsh sentinel practices (as of 13/02/2019).



^{*} The Moving Epidemic Method has been adopted by the European Centre for Disease Prevention and Control to calculate thresholds for GP ILI consultations for seasonally expected influenza activity in a standardised approach across Europe. The threshold calculated for Wales ILI consultation rates is 10.8 per 100,000. MEM thresholds used in this chart are based on influenza from 2010-11 to 2017-18 seasons.

Figure 2. Clinical consultation rate per 100,000 practice population in Welsh sentinel practices (week 47 1996 – week 06 2019).

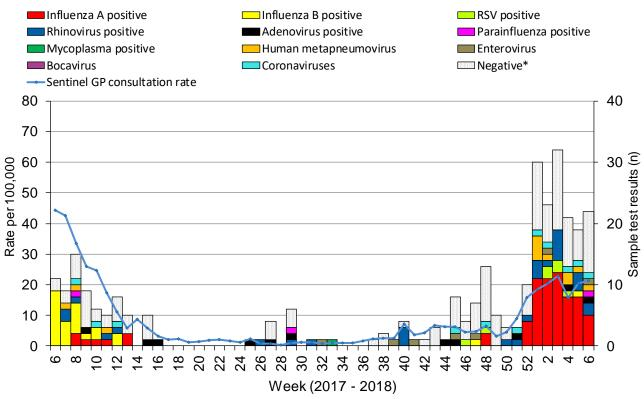


^{*} Reporting changed to Audit+ surveillance system

Table 1. Age-specific consultations (per 100,000) for influenza in Welsh sentinel practices, week 01 – week 06 2019 (as of 13/02/2019).

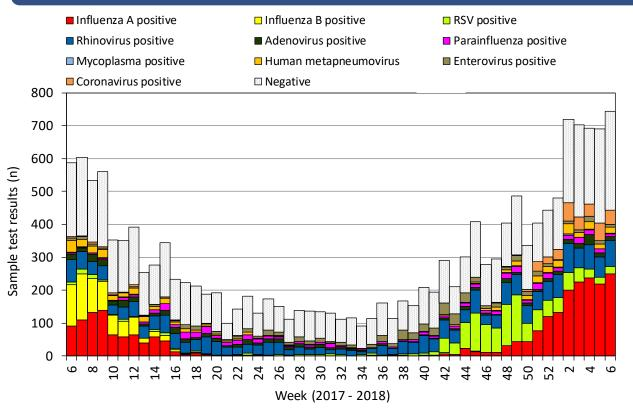
Age						
group	1	2	3	4	5	6
< 1	0.0	0.0	0.0	0.0	0.0	0.0
1 - 4	0.0	18.5	12.3	43.1	37.0	6.2
5 - 14	2.9	2.3	13.8	4.6	20.7	9.2
15 - 24	18.6	17.0	19.1	8.5	17.1	27.7
25 - 34	32.3	27.9	35.8	21.9	29.9	15.9
35 - 44	26.3	29.4	29.4	27.3	25.2	46.2
45 - 64	25.6	31.7	29.8	18.6	22.3	27.9
65 - 74	13.5	12.9	15.1	4.3	8.6	15.1
75+	3.2	5.1	10.1	10.1	10.1	2.5
Total	18.4	20.4	22.9	15.7	20.4	21.4

Figure 3. Specimens submitted for virological testing by sentinel GPs as of 13/02/2019, by week of sample collection, week 06 2018 - week 06 2019 .



^{*} Tested negative for influenza, adenovirus, rhinovirus, RSV, parainfluenza, mycoplasma, human metapneumovirus, enterovirus, bocavirus and coronaviruses.

Figure 4. Specimens submitted for virological testing for hospital patients and non-sentinel GPs as of 13/02/2019 by week of sample collection, week 06 2018 – week 06 2019.



Combined data for tests carried out in Public Health Wales Microbiology: Cardiff laboratory, provided by Public Health Wales Microbiology Cardiff Specialist Virology Centre.

Out of Hours consultations and calls to NHS Direct Wales

Figure 5. Weekly total consultations to Out of Hours services in Wales and numbers of respiratory-related diagnoses (as of 12/02/2019).

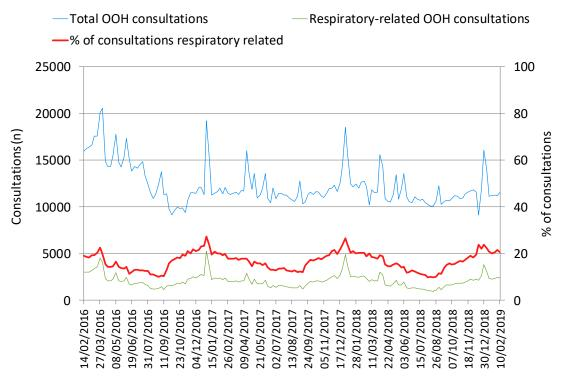
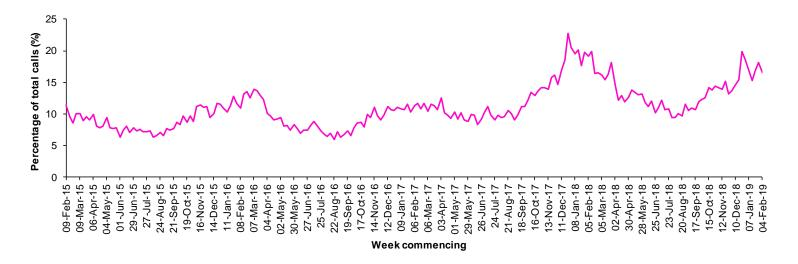


Figure 6. Influenza related calls to NHS Direct Wales¹ (as a percentage of total calls) from week 06 2015 - week 06 2019 (as of 10/02/2019).



¹ Data supplied by Health Statistics and Analysis Unit, Welsh Government.
Flu related calls are the sum of calls recorded as 'cold/flu', 'cough', 'headache', 'fever' and 'sore throat'.
Following changes to the NHS Direct calls system, including the start of the 111 pilot, there has been a change in the way in which denominator data are calculated for this chart, NHS Direct Wales now count the total number of nurse triaged calls (ie calls which could have symptom data recorded against them), note that 111 includes out-of-hours calls.

Influenza Vaccine Uptake in Wales

Table 2. Uptake of influenza immunisations in GP Practice patients, school children and NHS staff in Wales 2018/19 (as of 12/02/2019).

Influenza immunisation uptake in the 2018/19 season					
People aged 65y and older	68.0%				
People younger than 65y in a clinical risk group	43.2%				
Children aged two & three years	48.6%				
Children aged four to ten years*	69.9%				
NHS staff	51.9%				
NHS staff who have direct patient contact	53.5%				

^{*} In school sessions carried out so far.

The end of season report Influenza in Wales 2017/18 is available to download and contains a full breakdown of vaccination uptake amongst eligible groups.

Link to report: http://www.wales.nhs.uk/sites3/page.cfm?orgid=457&pid=55714

Key points – Influenza activity in the UK and Europe

- As of week 05, influenza continued to circulate in the community with activity at low intensity.
 Influenza GP consultations increased in <u>Scotland</u> to 32.3 per 100 and is now above the MEM threshold for baseline activity, and also increased in <u>Northern Ireland</u> to 14.5 per 100,000 but remains below below baseline activity. The weekly ILI GP consultation rate in England reported through the RCGP system increased to 19.7 per 100,000 and remains above the MEM threshold for baseline activity (13.1 per 100,000). The weekly ILI consultation rate through the GP In Hours Syndromic Surveillance system was at 15.0 per 100,000 during week 05.
- During week 05, 56 samples tested positive for influenza (48 influenza A(H1N1)pdm09), five influenza A(H3) and three influenza A(not subtyped)) through the UK GP sentinel swabbing scheme. Of the 3,159 respiratory test results reported through Public Health England's DataMart scheme, there were 810 (25.6%) positive for influenza (397 influenza A(H1N1)pdm09, 144 influenza A(H3), 268 influenza A(unknown subtype) and one influenza B). UK summary data are available from the Public Health England National Influenza Report.
- The WHO and the European Centre for Disease Prevention and Control (ECDC) reported that as of week 05, influenza activity continued to increase throughout the WHO European Region. During week 05, a total of 4,026 sentinel specimens were tested for influenza, 2,203 (54.7%) of which were positive (924 influenza A(H1N1)pdm09, 633 influenza A(H3N2), 619 influenza A not subtyped and 27 influenza B). For more information on European level influenza surveillance see Flu News Europe: http://www.flunewseurope.org/

World update

- The WHO reported on 04/02/19 that in the temperate zones of the northern hemisphere, influenza activity continued to increase. In the temperate zones of the southern hemisphere, influenza activity returned to inter-seasonal levels. Worldwide, seasonal influenza subtype A accounted for the majority of influenza detections.
- Based on FluNet reporting (as of 01/02/2019), during the time period from 07/01/19 20/01/19, National Influenza Centres and other national influenza laboratories from 110 countries, areas or territories reported influenza surveillance data. The WHO Global Influenza Surveillance and Response System laboratories tested more than 232,136 specimens during that time period, 59,457 were positive for influenza viruses, of which 58,436 were typed as influenza A (24,559 influenza A(H1N1)pdm09, 7,058 influenza A(H3N2) and 26,819 influenza A(not subtyped)) and 1,021 influenza B (of the characterised influenza B viruses 85 belonged to the B-Yamagata lineage and 161 to the B-Victoria lineage).

Source: WHO influenza update:

http://www.who.int/influenza/surveillance monitoring/updates/en/

Update on influenza activity in North America

• The USA Centers for Disease Control and Prevention (CDC) report that during week 05 (ending 02/02/19) influenza activity increased in the United States. Nationally, 54,381 (10.1%) out of 536,301 specimens have tested positive for influenza since week 40, of these positives 52,381 (95.7%) were influenza A and 2,353 (4.3%) were influenza B. Further characterisation has been carried out on 30,344 specimens by public health laboratories, and 12,200 tested positive for influenza, 11,863 (97.2%) were influenza A (9,023 influenza A(H1N1)pdm09 (80.0%), 2,261 influenza (H3N2) (20.0%), and subtyping was not performed on 579 specimens) and 337 influenza B (2.8%).

Source: CDC Weekly US Influenza Surveillance Report http://www.cdc.gov/flu/weekly/

• The Public Health Agency of Canada reported that during week 05, influenza continues to circulate but is declining. During week 05 the percentage of visits to healthcare professionals that were due to ILI was 1.5%, this is low compared to previous seasons. The percentage of tests positive for influenza was similar to the previous week at 19.7% in week 05.

Source: Public Health Agency of Canada

https://www.canada.ca/en/public-health/services/diseases/flu-influenza/influenza-surveillance/weekly-influenza-reports.html

Middle East respiratory syndrome coronavirus (MERS-CoV) – latest update from WHO and ECDC

- On 11/02/19 WHO reported five additional cases of Middle East Respiratory Syndrome coronavirus (MERS-CoV) in Oman. Globally, 2,311 laboratory confirmed cases of human infection with MERS-CoV, including 811 associated deaths, have officially been reported to WHO since September 2012. Source: WHO Global Alert and Response website: http://www.who.int/csr/don/archive/year/2019/en/
- The majority of the MERS cases continue to be reported from the Middle East, and specifically from Saudi Arabia. Rapid risk assessments of the situation from ECDC, which contain epidemiological updates and advice for travellers and healthcare workers, are available from: https://ecdc.europa.eu/en/middle-east-respiratory-syndrome-coronavirus
- Further updates and advice for healthcare workers and travellers are available from WHO: http://www.who.int/emergencies/mers-cov/en/ and from NaTHNaC: https://travelhealthpro.org.uk/news/237/mers-cov-update-travelhealthpro-country-pages

Human infection with avian influenza A(H7N9), China - latest update from WHO

- The latest WHO Influenza at Human-Animal Interface summary (14/12/2018 to 21/01/2019) reports that no new cases of avian influenza A(H7N9) were reported and the risk assessment has not changed. Since February 2013, a total of 1,567 laboratory-confirmed cases of human infection with avian influenza A(H7N9), including at least 615 deaths, have been reported: http://www.fao.org/ag/againfo/programmes/en/empres/H7N9/Situation_update.html
- The risk of international spread of avian influenza A(H7N9) is considered to be low at present. However, it is important that clinicians are aware of the possibility of human infection with animal influenza, in persons presenting with severe acute respiratory disease, while travelling or soon after returning from an area where avian influenza is a concern. Updates are available from the WHO Global Alert and Response website: http://www.who.int/csr/don/en/

Links:

Public Health Wales influenza surveillance webpage:

http://www.publichealthwales.org/flu-activity

GP Sentinel Surveillance of Infections Scheme:

http://www.wales.nhs.uk/sites3/page.cfm?orgid=457&pid=27918

NICE influenza antiviral usage guidance:

http://www.nice.org.uk/Guidance/TA158

Wales influenza information:

http://www.wales.nhs.uk/sitesplus/888/page/43745

England influenza surveillance:

https://www.gov.uk/government/collections/seasonal-influenza-guidance-data-and-analysis

Scotland influenza surveillance:

http://www.hps.scot.nhs.uk/resp/seasonalinfluenza.aspx

Northern Ireland influenza surveillance:

http://www.publichealth.hscni.net/directorate-public-health/health-protection/influenza

European Centre for Communicable Disease:

http://ecdc.europa.eu/

European influenza information:

http://flunewseurope.org/

Advice on influenza immunisation (for NHS Wales users)

http://nww.immunisation.wales.nhs.uk/home

For further information on this report, please email Public Health Wales using: surveillance.requests@wales.nhs.uk