# Public Health Wales CDSC Weekly Influenza & Acute Respiratory Infection Surveillance Report



Wednesday 3rd July 2019 (covering week 26 2019)

Current level of influenza activity: Inter-seasonal levels.

Trend: Decreasing

**Confirmed cases since 2018 week 40**: **2,910** (99.4% influenza A and 0.6% influenza B. Of influenza A cases, 46.6% were A(H1N1)pdm09, 26.7% were A(H3) and 26.7% were untyped).

#### **Key points – Wales**

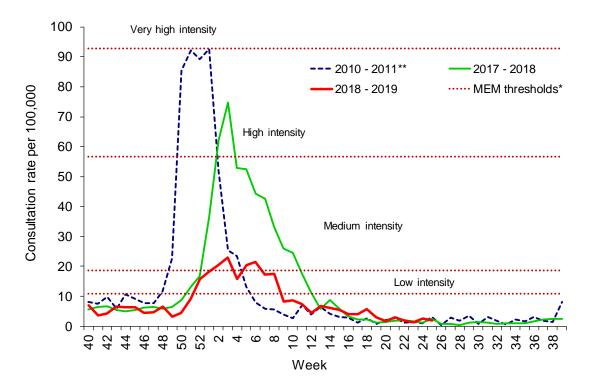
## Surveillance indicators suggest that influenza is circulating in Wales.

The sentinel GP consultation rate for influenza-like illness (ILI) remained below baseline levels during week 25 (ending 23/06/2019) (latest data available). One influenza case was seen in week 26 and rhinovirus was the most commonly detected cause of Acute Respiratory Infection (ARI), with 46 confirmed cases. Other causes of ARI, including adenovirus, enterovirus, parainfluenza and human metapneumovirus, also continue to be detected.

- The Sentinel GP consultation rate for influenza-like illness (ILI) in Wales during week 25 (latest data available) was 2.0 consultations per 100,000 practice population. The consultation rate was highest in patients aged 25-34 years (7.9 per 100,000 practice population) (Table 1).
- The ILI consultation rate decreased compared to week 24 (2.5 per 100,000), and remains below baseline levels (Figure 1).
- The total number of consultations with Out of Hours (OOH) doctors in Wales reported to Public Health Wales during week 26 was 10,298. The proportion of respiratory-related consultations with OOH doctors increased to 14.5% (Figure 5). The percentage of calls to NHS Direct Wales which were 'influenza-related' (cold/flu, cough, fever, headache and sore throat) during week 26 decreased to 12.4% (Figure 6).
- No surveillance samples from patients with ILI, collected by sentinel GPs during week 26, had been received by Public Health Wales Microbiology as at 03/07/2019 (Figure 3).
- During week 26, 179 specimens were received and tested by Public Health Wales Microbiology from hospitalised and non-sentinel GP patients with acute respiratory symptoms. The following numbers of patients tested positive: One influenza A(H3N2), 46 rhinovirus, 15 adenovirus, 14 enterovirus, six parainfluenza, five human metapneumovirus, two coronavirus and two mycoplasma (Figure 4). The proportion of samples from hospital patients positive for influenza decreased to 0.6%.
- During week 26, there were no outbreaks of acute respiratory illnesses (ARI) reported to Public Health Wales Health Protection teams.
- For the 2018/19 influenza season, uptake of influenza vaccine was: 68.3% in those aged 65 years and older, 44.1% in patients aged six months to 64 years at clinical risk, and 49.4% in children aged two and three years. In the 1,373 primary schools visited so far as part of the universal childhood influenza programme, uptake was 69.9%.

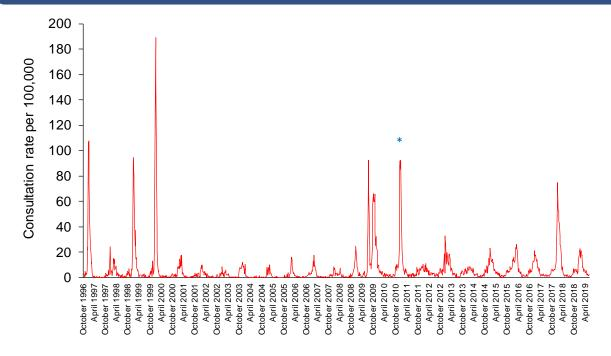
## **Influenza activity in Wales**

Figure 1. Clinical consultation rate per 100,000 practice population in Welsh sentinel practices (as of 23/06/2019) (latest data available).



<sup>\*</sup> The Moving Epidemic Method has been adopted by the European Centre for Disease Prevention and Control to calculate thresholds for GP ILI consultations for seasonally expected influenza activity in a standardised approach across Europe. The threshold calculated for Wales ILI consultation rates is 10.8 per 100,000. MEM thresholds used in this chart are based on influenza from 2010-11 to 2017-18 seasons.

Figure 2. Clinical consultation rate per 100,000 practice population in Welsh sentinel practices (week 47 1996 – week 25 2019) (latest data available).

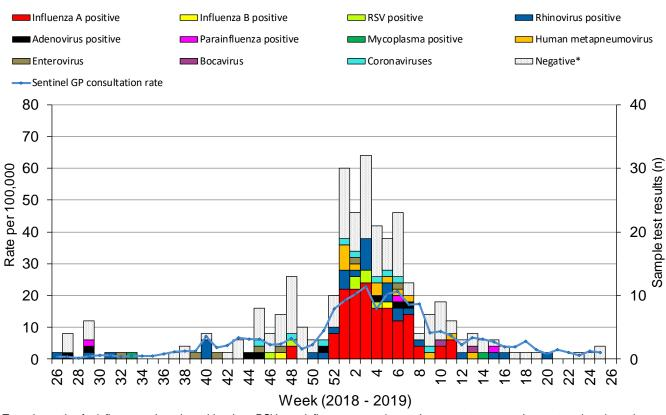


<sup>\*</sup> Reporting changed to Audit+ surveillance system

Table 1. Age-specific consultations (per 100,000) for influenza in Welsh sentinel practices, week 20 – week 25 2019 (as of 23/06/2019) (latest data available).

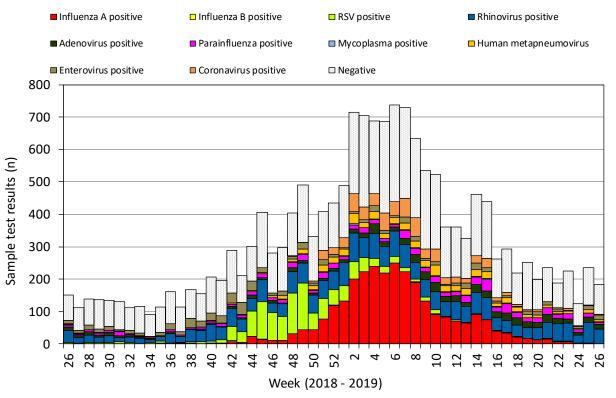
Age						
group	20	21	22	23	24	25
< 1	0.0	0.0	0.0	0.0	0.0	0.0
1 - 4	0.0	6.2	0.0	0.0	0.0	0.0
5 - 14	0.0	4.6	0.0	0.0	0.0	0.0
15 - 24	0.0	0.0	2.2	0.0	0.0	0.0
25 - 34	2.0	2.0	0.0	2.0	4.0	8.0
35 - 44	2.1	4.2	0.0	2.1	2.1	2.1
45 - 64	3.7	2.8	5.6	1.9	4.6	1.9
65 - 74	2.2	4.3	2.2	0.0	2.2	2.2
75+	0.0	2.5	0.0	2.5	2.5	0.0
Total	1.7	3.0	2.0	1.2	2.5	2.0

Figure 3. Specimens submitted for virological testing by sentinel GPs as of 30/06/2019, by week of sample collection, week 26 2018 - week 26 2019.



<sup>\*</sup> Tested negative for influenza, adenovirus, rhinovirus, RSV, parainfluenza, mycoplasma, human metapneumovirus, enterovirus, bocavirus and coronaviruses.

Figure 4. Specimens submitted for virological testing for hospital patients and non-sentinel GPs as of 30/06/2019 by week of sample collection, week 26 2018 – week 26 2019.



Combined data for tests carried out in Public Health Wales Microbiology: Cardiff laboratory, provided by Public Health Wales Microbiology Cardiff Specialist Virology Centre.

#### Out of Hours consultations and calls to NHS Direct Wales

Figure 5. Weekly total consultations to Out of Hours services in Wales and numbers of respiratory-related diagnoses (as of 30/06/2019).

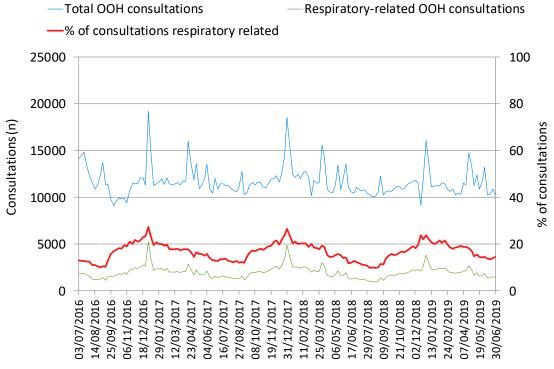
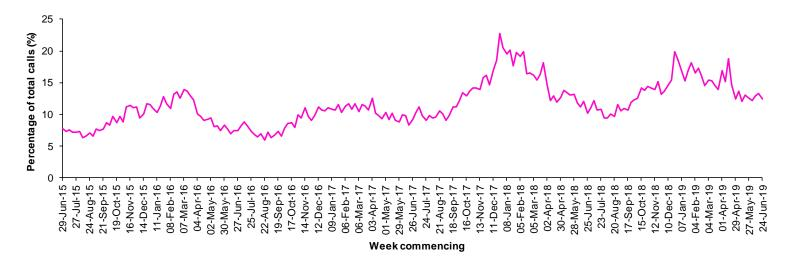


Figure 6. Influenza related calls to NHS Direct Wales<sup>1</sup> (as a percentage of total calls) from week 26 2015 - week 26 2019 (as of 30/06/2019).



<sup>&</sup>lt;sup>1</sup> Data supplied by Health Statistics and Analysis Unit, Welsh Government.
Flu related calls are the sum of calls recorded as 'cold/flu', 'cough', 'headache', 'fever' and 'sore throat'.
Following changes to the NHS Direct calls system, including the start of the 111 pilot, there has been a change in the way in which denominator data are calculated for this chart, NHS Direct Wales now count the total number of nurse triaged calls (ie calls which could have symptom data recorded against them), note that 111 includes out-of-hours calls.

# Influenza Vaccine Uptake in Wales

Table 2. Uptake of influenza immunisations in GP Practice patients, school children and NHS staff in Wales 2018/19.

Influenza immunisation uptake in the 2018/19 season					
People aged 65y and older	68.3%				
People younger than 65y in a clinical risk group	44.1%				
Children aged two & three years	49.4%				
Children aged four to ten years	69.9%				
NHS staff	53.4%				
NHS staff who have direct patient contact	55.5%				

The end of season report Influenza in Wales 2018/19 is available to download and contains a full breakdown of vaccination uptake amongst eligible groups.

Link to report: http://www.wales.nhs.uk/sites3/page.cfm?orgid=457&pid=55714

## **Key points – Influenza activity in the UK and Europe**

- As of week 24, influenza activity indicators show low levels of activity in the UK. Influenza GP consultations decreased in Scotland to 2.6 per 100,000 and increased in Northern Ireland to 2.1 per 100,000, but remain below baseline activity in both countries. The weekly ILI GP consultation rate in England reported through the RCGP system increased to 1.8 per 100,000 but remains below the MEM threshold for baseline activity (13.1 per 100,000). Syndromic surveillance indicators for influenza reported through the GP In Hours Syndromic Surveillance system remained low in weeks 23 and 24.
- During week 24, 21 (1.6%) of the 1,279 respiratory test results reported through Public Health England's DataMart scheme tested positive for influenza (three influenza A(H1N1)pdm09, nine influenza A(H3), eight influenza A(unknown subtype) and one influenza B). UK summary data are available from the <a href="Public Health England National Influenza Report">Public Health England National Influenza Report</a>.
- The WHO and the European Centre for Disease Prevention and Control (ECDC) reported that as of week 25, influenza activity was at interseasonal levels in the WHO European Region. During weeks 21-25, a total of 19 sentinel specimens were tested for influenza, none of which were. For more information on European level influenza surveillance see Flu News Europe: http://www.flunewseurope.org/

### World update

- The WHO reported on 24/06/19 that in the temperate zones of the southern hemisphere, influenza detections continued to increase. The 2019 influenza season appeared to have started earlier than previous years in Australia, Chile, South Africa and New Zealand. In the temperate zone of the northern hemisphere influenza activity returned to inter-seasonal level in most countries. Worldwide, seasonal influenza A viruses accounted for the majority of detections.
- Based on FluNet reporting (as of 21/06/2019), during the time period from 27/05/19 09/06/19, National Influenza Centres and other national influenza laboratories from 85 countries, areas or territories reported influenza surveillance data. The WHO Global Influenza Surveillance and Response System laboratories tested more than 54,199 specimens during that time period, 6,672 were positive for influenza viruses, of which 3,949 were typed as influenza A (781 influenza A(H1N1)pdm09, 1,725 influenza A(H3N2) and 1,443 influenza A(not subtyped)) and 2,723 influenza B (of the characterised influenza B viruses 43 belonged to the B-Yamagata lineage and 1,828 to the B-Victoria lineage).

**Source:** WHO influenza update:

http://www.who.int/influenza/surveillance monitoring/updates/en/

## Australia and New Zealand update

- In New Zealand, during the week ending 30/06/2019, influenza-like illness activity (ILI) has increased since last week and remains above the seasonal baseline threshold. A higher proportion of illness is due to influenza viruses than is usual at this time of year, influenza A(H3N2) and influenza B/Victoria are currently circulating at similar levels. The positivity rate for samples tested in GPs was over 50% and in hospitals was over 40%, which is one of the highest for this period in recent years. The 2019 seasonal influenza vaccine strains remain a good match to influenza viruses detected in New Zealand.

  Source: Institute of Environmental Science & Research, New Zealand https://surv.esr.cri.nz/virology/2018 Influenza Intelligence Report.php
- In Australia, according to the latest available update (03/06/2019 to 16/06/2019), influenza and influenza-like illness (ILI) activity are high for this time of year compared to previous years. The majority of influenza cases reported were influenza A (86%).

**Source:** Australian Influenza Surveillance Report and Activity Updates. http://www.health.gov.au/internet/main/publishing.nsf/Content/cda-ozflu-2019.htm

# Middle East respiratory syndrome coronavirus (MERS-CoV) – latest update from WHO and ECDC

- On 17/05/19 WHO reported nine additional cases of Middle East Respiratory Syndrome coronavirus (MERS-CoV) in Saudi Arabia, including three deaths. Globally, 2,428 laboratory confirmed cases of human infection with MERS-CoV, including 839 associated deaths, have officially been reported to WHO since September 2012.
  - Source: WHO Global Alert and Response website: http://www.who.int/csr/don/archive/year/2019/en/
- The majority of the MERS cases continue to be reported from the Middle East, and specifically from Saudi Arabia. Rapid risk assessments of the situation from ECDC, which contain epidemiological updates and advice for travellers and healthcare workers, are available from: https://ecdc.europa.eu/en/middle-east-respiratory-syndrome-coronavirus
- Further updates and advice for healthcare workers and travellers are available from WHO: <a href="http://www.who.int/emergencies/mers-cov/en/">http://www.who.int/emergencies/mers-cov/en/</a> and from NaTHNaC: <a href="https://travelhealthpro.org.uk/news/237/mers-cov-update-travelhealthpro-country-pages">https://travelhealthpro.org.uk/news/237/mers-cov-update-travelhealthpro-country-pages</a>

# Human infection with avian influenza A(H7N9), China - latest update from WHO

- The latest WHO Influenza at Human-Animal Interface summary (11/05/2019 to 24/06/2019) reports that no new cases of avian influenza A(H7N9) were reported. Since February 2013, a total of 1,568 laboratory-confirmed cases of human infection with avian influenza A(H7N9), including at least 616 deaths, have been reported:
  - http://www.who.int/influenza/human\_animal\_interface/HAI\_Risk\_Assessment/en/http://www.fao.org/ag/againfo/programmes/en/empres/H7N9/Situation\_update.html
- The risk of international spread of avian influenza A(H7N9) is considered to be low at present.
  However, it is important that clinicians are aware of the possibility of human infection with animal
  influenza, in persons presenting with severe acute respiratory disease, while travelling or soon after
  returning from an area where avian influenza is a concern. Updates are available from the WHO
  Global Alert and Response website: <a href="http://www.who.int/csr/don/en/">http://www.who.int/csr/don/en/</a>

#### Links:

Public Health Wales influenza surveillance webpage:

http://www.publichealthwales.org/flu-activity

**GP Sentinel Surveillance of Infections Scheme:** 

http://www.wales.nhs.uk/sites3/page.cfm?orgid=457&pid=27918

NICE influenza antiviral usage guidance:

http://www.nice.org.uk/Guidance/TA158

Wales influenza information:

http://www.wales.nhs.uk/sitesplus/888/page/43745

England influenza surveillance:

https://www.gov.uk/government/collections/seasonal-influenza-guidance-data-and-analysis

Scotland influenza surveillance:

https://www.hps.scot.nhs.uk/a-to-z-of-topics/influenza/#data

Northern Ireland influenza surveillance:

http://www.publichealth.hscni.net/directorate-public-health/health-protection/influenza

**European Centre for Communicable Disease:** 

http://ecdc.europa.eu/

**European influenza information:** 

http://flunewseurope.org/

Advice on influenza immunisation (for NHS Wales users)

http://nww.immunisation.wales.nhs.uk/home

For further information on this report, please email Public Health Wales using: <a href="mailto:surveillance.requests@wales.nhs.uk">surveillance.requests@wales.nhs.uk</a>