Public Health Wales CDSC Weekly Influenza & Acute Respiratory Infection Surveillance Report



Wednesday 9th February 2022 (covering week 5 2022)

Current level of influenza activity: Baseline activity Influenza activity trend: Increases in recent weeks

Confirmed influenza cases since 2021 week 40: 168 (29 influenza A(H3N2), three influenza A(H1N1)pdm09, 95

influenza A(not subtyped) and 41 influenza B).

Key points – Wales

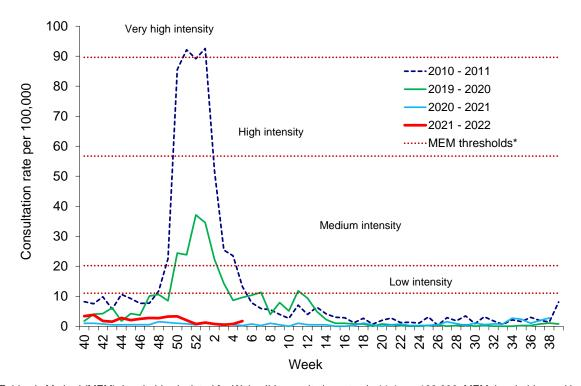
<u>Surveillance indicators suggest that although influenza is not yet circulating widely, confirmed case</u> numbers have increased in recent weeks.

During Week 05 (ending 06/02/2022) there were six cases of influenza confirmed, with a further two reported late from samples in preceding weeks. Confirmed cases of Respiratory Synctial Virus (RSV) in children aged under 5 years decreased and remained at baseline levels. COVID-19 cases continue to be detected in symptomatic patients in hospital and in the community. Rhinovirus and adenovirus are the most commonly detected cause of non-COVID-19 Acute Respiratory Infection (ARI), confirmed cases of rhinovirus and adenovirus have increased in recent weeks.

- The Sentinel GP consultation rate for influenza-like illness (ILI) in Wales during week 05 was 1.7 consultations per 100,000 practice population (Table 1). This increased compared to the previous week (0.7 consultations per 100,000) but remains well below baseline threshold for seasonal influenza activity (11.0 per 100,000 practice population) (Figure 1). Caution should be used when comparing consultation rates from March 2020 onwards to previous periods due to the changes in health-seeking behaviours brought about by the COVID-19 pandemic.
- The Sentinel GP consultation rate for Acute Respitatory Infections (ARI) was 120.8 per 100,00 practice population during Week 05, this is a slight decrease compared to the previous week (121.8 per 100,000) (Table 2). Weekly consultations for Upper Respiratory Tract Infections decreased and for Lower Respiratory Tract Infections increased compared to the previous week. The age-group specific consultation rate for ARI during Week 05 was highest in under one year olds (663.7 per 100,000 practice population).
- The percentage of calls to **NHS Direct Wales** which were 'influenza-related' (cold/flu, cough, fever, headache and sore throat) during Week 05 decreased slightly to 15.8% (Figure 8).
- During Week 05, 1,588 specimens received multiplex respiratory panel testing mainly from patients attending hospitals. These results do not include samples tested solely for SARS-CoV2. There were three influenza (one influenza A(H1N1)pdm09, one influenza A(H3N2) and one influenza A(not typed)), seven RSV, 198 SARS-CoV2, 226 rhinoviruses, 76 adenoviruses, 31 enteroviruses, 12 human metapneumoviruses and 10 parainfluenza detected in Week 05 (Figure 4). Additionally, 4,005 samples from patients were tested for influenza, RSV and SARS-CoV2 only, many of these tests may be associated with screening activities rather than diagnostic testing for patients presenting with ARI symptoms. Of these 4,005 samples, three were positive for influenza (three influenza A (untyped)), nine were positive for RSV and 329 were positive for SARS-CoV2 (Figure 5). Eighty-seven respiratory specimens were tested from patients in intensive care units (ICU) and none were positive for influenza (Figure 6). For the latest COVID-19/ SARS-CoV2 surveillance data please see the PHW daily dashboard
- There were no surveillance samples from patients with ILI collected by **sentinel GPs** during Week 05 (as at 09/02/2022).
- Confirmed RSV case incidence in children aged under 5 decreased, and remains at the threshold that would usually indicate baseline levels of circulation. In week 05 there were 2.3 confirmed cases per 100,000 in this age group (Figure 7). The provisional MEM threshold in Wales which predicts the start of the annual RSV season in children younger than five years is 6.3 confirmed cases per 100,000.
- During Week 05, 36 ARI outbreaks were reported to the Public Health Wales Health Protection team, all were reported as COVID-19 outbreaks. 30 were in residential homes, one was in a hospital and five were in a community, mixed or other setting.
- According to EuroMoMo analysis, all-cause deaths in Wales were not significantly in excess during week 04.

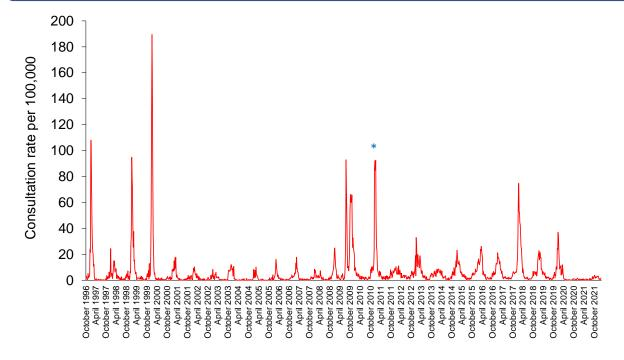
Respiratory infection activity in Wales

Figure 1. Clinical consultation rate for ILI per 100,000 practice population in Welsh sentinel practices (as of 06/02/2022).



^{*} The Moving Epidemic Method (MEM) threshold calculated for Wales ILI consultation rates is 11.1 per 100,000. MEM thresholds used in this chart are based on influenza from 2010-11 to 2018-19 seasons. Caution should be used when comparing consultation rates from March 2020 onwards to previous periods due to the changes in health-seeking behaviours brought about by the COVID-19 pandemic.

Figure 2. Clinical consultation rate for ILI per 100,000 practice population in Welsh sentinel practices (week 48 1996 – Week 05 2022).



^{*} Reporting changed to Audit+ surveillance system

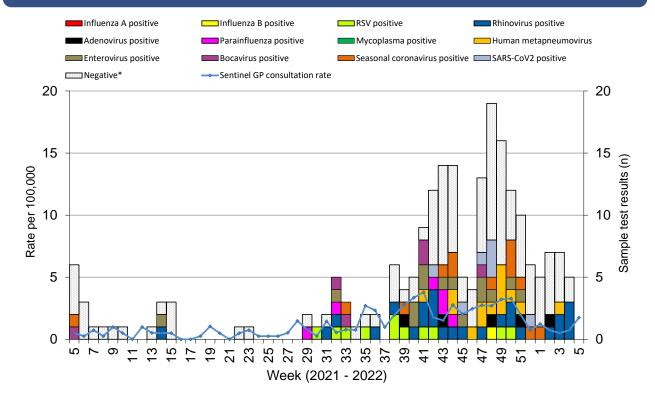
Table 1. Age-specific consultations (per 100,000) for ILI in Welsh sentinel practices, week 52 2021 – Week 05 2022 (as of 06/02/2022).

Age						
group	52	1	2	3	4	5
< 1	0.0	31.4	0.0	0.0	0.0	0.0
1 - 4	6.8	0.0	0.0	0.0	6.7	0.0
5 - 14	0.0	0.0	0.0	0.0	0.0	0.0
15 - 24	0.0	0.0	0.0	0.0	0.0	2.2
25 - 34	0.0	0.0	1.9	0.0	0.0	2.0
35 - 44	0.0	4.0	0.0	0.0	0.0	2.0
45 - 64	1.9	1.8	1.9	1.9	1.9	0.9
65 - 74	0.0	0.0	0.0	0.0	0.0	2.2
75+	0.0	0.0	0.0	0.0	0.0	4.7
Total	0.8	1.2	0.7	0.5	0.7	1.7

Table 2. Age-specific consultations (per 100,000) for ARI in Welsh sentinel practices, week 52 2021 – Week 05 2022 (as of 06/02/2022).

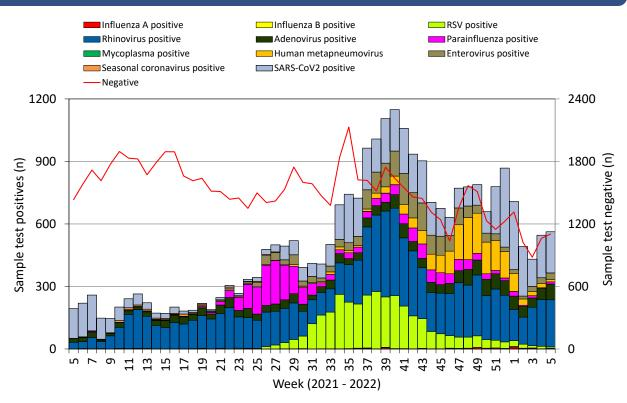
Age						
group	52	1	2	3	4	5
< 1	564.0	697.3	534.8	577.7	501.6	663.7
1 - 4	376.5	310.6	256.4	439.6	477.0	564.2
5 - 14	91.7	59.2	105.2	111.2	149.4	123.7
15 - 24	87.7	165.9	99.6	94.9	103.7	134.0
25 - 34	153.6	159.2	102.9	77.5	126.5	135.7
35 - 44	137.6	160.1	122.1	85.4	123.1	100.4
45 - 64	109.4	142.2	125.6	75.2	77.6	71.2
65 - 74	101.9	108.9	124.8	73.9	71.5	72.4
75+	110.6	152.5	144.9	123.0	119.7	93.1
Total	126.8	152.6	127.1	105.1	121.8	120.8

Figure 3. Specimens submitted for virological testing by sentinel GPs as of 06/02/2022, by week of sample collection, week 05 2021 to Week 05 2022.



^{*} Tested negative for influenza, adenovirus, rhinovirus, RSV, parainfluenza, mycoplasma, human metapneumovirus, enterovirus, bocavirus and coronaviruses. Samples which test positive for more than on pathogen will appear more than once in the chart.

Figure 4. Specimens submitted for virological testing for hospital patients and non-sentinel GPs as of 06/02/2022 by week of sample collection, week 05 2021 to Week 05 2022.



This chart summarises respiratory panel test data and does not include data for patients tested SOLEY for SARS-CoV2. Combined data for tests carried out in Public Health Wales Microbiology: Cardiff laboratory, provided by Public Health Wales Microbiology Cardiff Specialist Virology Centre. This chart summarises individual test results, patients who are positive for multiple infections within a given week will appear multiple times. Samples which test positive for more than on pathogen will appear more than once in the chart.

Figure 5. Specimens from hospital patients submitted for RSV, Influenza and SARS-CoV2 testing only, as of 06/02/2022 by week of sample collection, week 05 2021 to Week 05 2022.

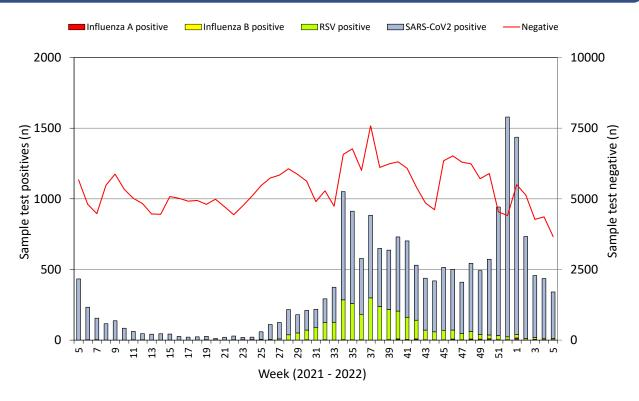
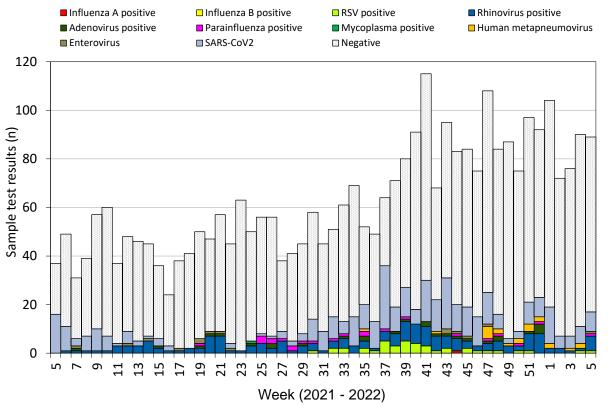
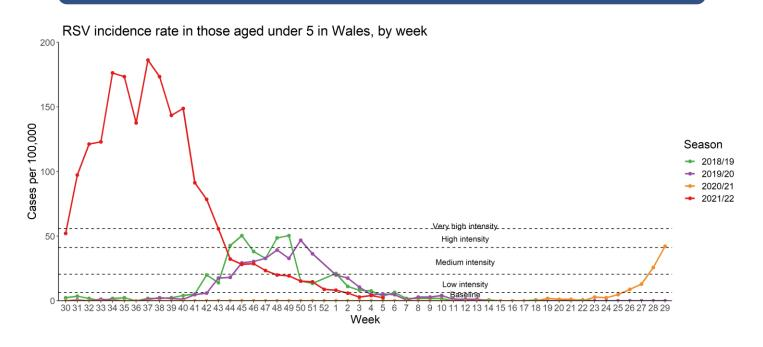


Figure 6. Specimens submitted for virological testing for ICU patients, by week of sample collection, week 05 2021 to Week 05 2022.



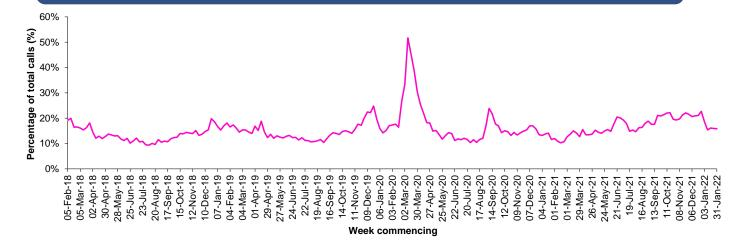
This chart summarises respiratory panel test data and does not include data for patients tested SOLEY for SARS-CoV2. Samples which test positive for more than on pathogen will appear more than once in the chart.

Figure 7. RSV incidence rate per 100,000 population aged under five years, week 30 2017 to Week 05 2022.



Calls to NHS Direct Wales

Figure 8. Influenza related calls to NHS Direct Wales¹ (as a percentage of total calls) from week 06 2018 - Week 05 2022 (as of 06/02/2022).



¹ Data supplied by Health Statistics and Analysis Unit, Welsh Government.

Flu related calls are the sum of calls recorded as 'cold/flu', 'cough', 'headache', 'fever' and 'sore throat'. Following changes to the NHS Direct calls system, including the start of the 111 pilot, there has been a change in the way in which denominator data are calculated for this chart, NHS Direct Wales now count the total number of nurse triaged calls (ie calls which could have symptom data recorded against them), note that 111 includes out-of-hours calls.

Influenza Vaccine Uptake in Wales

Table 3. Uptake of influenza immunisations in GP Practice patients, school children and NHS staff in Wales 2021/22 (as of 25/01/2022).

Influenza immunisation uptake in the 2021/22 season				
People aged 65y and older	77.3%			
People younger than 65y in a clinical risk group	47.2%			
Children aged two & three years	46.6%			
Children aged four to ten years*	67.0%			
Children aged 11 to 15 years*	55.9%			
NHS staff	54.1%			
NHS staff who have direct patient contact	55.3%			

^{*} In school sessions carried out so far.

The end of season report Influenza in Wales 2019/20 is available to download and contains a full breakdown of vaccination uptake amongst eligible groups.

Link to report: http://www.wales.nhs.uk/sites3/page.cfm?orgid=457&pid=55714

Influenza activity – UK and international summary

- As of week 04, community and syndromic influenza indicators remain very low in the UK. GP ILI consultations increased in Scotland to 0.7 per 100,000 and decreased in Northern Ireland to 0.8 per 100,000 remaining well below the baseline intensity thresholds. The weekly ILI GP consultation rate in England reported through the RCGP system decreased to 1.0 per 100,000, well below the MEM threshold for baseline activity (12.2 per 100,000). During week 04, 21 of the 4,960 samples tested positive for influenza (including eight influenza A(H3N2), 10 influenza A(not subtyped) and three influenza B). UK summary data are available from the UKHSA Influenza and COVID-19 Surveillance Report.
- The WHO and the European Centre for Disease Prevention and Control (ECDC) reported that during week 04, influenza activity continues to be reported throughout the WHO European Region. During week 04, a total of 1,139 sentinel specimens were tested for influenza, 62 of which were positive, all were influenza A (six influenza A(H1N1)pdm09, 46 influenza A(H3) and 10 influenza A(not subtyped)).

Source: Flu News Europe: http://www.flunewseurope.org/

- The WHO reported on 07/02/2022 that globally, influenza activity remained low and decreased. In the temperate zones of the northern hemisphere, influenza activity decreased with detections of mainly influenza A(H3N2) and influenza B/Victoria lineage reported. In the temperate zones of the southern hemisphere, influenza activity remained low overall. In North America, influenza detections decreased. In Europe, influenza activity appeared to decrease. In East Asia, influenza activity continued to increase in China but remained low in the rest of the subregion. In Western Asia and Northern Africa, continuous influenza transmission has been reported in some countries. In the Caribbean and Central American countries, some influenza activity was reported. In tropical South America, some influenza activity was reported with influenza A(H3N2) predominating. In tropical Africa, influenza activity was re[prted in some countries. In Southern Asia, influenza virus detections of predominantly influenza A(H3N2) remained elevated, although several countries reported a decrease in detections. In South-East Asia, sporadic influenza detections were reported in a few countries.
- Based on FluNet reporting (as of 04/02/2022), during the time period from 10/01/2022 23/01/2022, National Influenza Centres and other national influenza laboratories from 97 countries, areas or territories reported influenza surveillance data. The WHO Global Influenza Surveillance and Response System laboratories tested more than 608,024 specimens during that time period, 18,237 were positive for influenza viruses, of which 11,786 were typed as influenza A (of the subtyped influenza A viruses, 137 were influenza A(H1N1)pdm09 and 4,116 were influenza A(H3N2)) and 6,451 influenza B (of the characterised influenza B viruses 0 belonged to B-Yamagata lineage and 6,162 belonged to the B-Victoria lineage).

Source: WHO influenza update: https://www.who.int/teams/global-influenza-programme/surveillance-and-monitoring/influenza-updates/current-influenza-update

Update on influenza activity in North America

• The USA Centers for Disease Control and Prevention (CDC) report that during week 04 (ending 29/01/2022) influenza activity decreased in the United States. Nationally, 994 (1.7%) out of 57,889 specimens have tested positive for influenza in week 04, of these positives 964 (97.0%) were influenza A and 30 (3.0%) were influenza B. Further characterisation has been carried out on 32,430 specimens by public health laboratories, and 398 samples tested positive for influenza, 114 influenza A(H3N2), 281 influenza A(not subtyped) and three influenza B.

Source: CDC Weekly US Influenza Surveillance Report: http://www.cdc.gov/flu/weekly/

• The Public Health Agency of Canada reported that during week 04, influenza activity remains low for this time of year. The percentage of visits to healthcare professionals that were due to ILI was 0.9% in week 04. The percentage of tests positive for influenza was 0.1% during week 04.

Source: Public Health Agency of Canada: https://www.canada.ca/en/public-health/services/diseases/flu-influenza-surveillance/weekly-influenza-reports.html

Respiratory syncytial virus (RSV) in North America

• The USA CDC has reported an out of season increase in RSV activity, with an increase in sample positivity since early March 2021, but has seen a downward trend in recent weeks.

Source: CDC RSV national trends: https://www.cdc.gov/surveillance/nrevss/rsv/natl-trend.html

COVID-19 – UK and international summary

- The number of confirmed cases in Wales reported as at 09/02/2022 is 795,161 with 1,388 newly reported in the previous 24 hours. The cumulative number of suspected COVID-19 deaths in confirmed cases in hospitals and care homes reported to Public Health Wales is 6,889 with 17 new deaths reported in the previous 24 hours. The cumulative number of registered deaths in Welsh residents where COVID-19 was mentioned in the death certificate as at 2022 week 03 was 9,460. Latest COVID-19 data from Public Health Wales is available from: https://public.tableau.com/app/profile/public.health.wales.health.protection/viz/RapidCOVID-19virology-Public/Headlinesummary
- As at 09/02/2022, there have been 18,000,119 reported confirmed cases of COVID-19 in the UK, of which 68,214 were newly reported in the previous 24 hours. The total deaths within 28 days of a positive test was 158,953, with 276 reported in the previous 24 hours. Latest UK data is available from: https://coronavirus.data.gov.uk/
- As at 08/02/2022, WHO have reported 396,558,014 confirmed COVID-19 cases globally, with 1,857,470 reported in the previous 24 hours. There have been 5,745,032 deaths, of which 9,134 were reported in the previous 24 hours. Daily WHO situation updates are available from: https://covid19.who.int/

Middle East respiratory syndrome coronavirus (MERS-CoV) - latest update from WHO and ECDC

- On 13/12/2021 WHO reported an additional case of Middle East Respiratory Syndrome coronavirus (MERS-CoV). Globally, 2,583 laboratory confirmed cases of human infection with MERS-CoV, including 888 associated deaths, have officially been reported to WHO since 2012.
 Source: WHO Global Alert and Response website: https://www.who.int/emergencies/disease-outbreak-news
- The majority of the MERS cases continue to be reported from the Middle East, and specifically from Saudi Arabia. Rapid risk assessments of the situation from ECDC, which contain epidemiological updates and advice for travellers and healthcare workers, are available from: https://ecdc.europa.eu/en/middle-east-respiratory-syndrome-coronavirus
- Further updates and advice for healthcare workers and travellers are available from WHO: http://www.who.int/emergencies/mers-cov/en/ and from NaTHNaC: https://travelhealthpro.org.uk/news/237/mers-cov-update-travelhealthpro-country-pages

Human infection with avian influenza A(H7N9), China

- The latest WHO Influenza at Human-Animal Interface summary (14/12/2021 to 21/01/2022) reports that there have been no publicly available reports from China or other countries on influenza A(H7N9) in recent months. Since February 2013, a total of 1,568 laboratory-confirmed cases of human infection with avian influenza A(H7N9), including at least 616 deaths, have been reported:
 https://www.dao.org/ag/againfo/programmes/en/empres/H7N9/Situation_update.html
- The risk of international spread of avian influenza A(H7N9) is considered to be low at present. However, it is
 important that clinicians are aware of the possibility of human infection with animal influenza, in persons
 presenting with severe acute respiratory disease, while travelling or soon after returning from an area where
 avian influenza is a concern. WHO Global Alert & Response updates:
 https://www.who.int/emergencies/disease-outbreak-news

Links:

Public Health Wales influenza surveillance webpage:

http://www.wales.nhs.uk/sites3/page.cfm?orgid=457&pid=25480

Public Health Wales COVID-19 data dashboard:

https://public.tableau.com/profile/public.health.wales.health.protection#!/vizhome/RapidCOVID-19virology-

Public/Headlinesummary

GP Sentinel Surveillance of Infections Scheme:

http://www.wales.nhs.uk/sites3/page.cfm?orgid=457&pid=27918

NICE influenza antiviral usage guidance:

http://www.nice.org.uk/Guidance/TA158

Wales influenza information:

https://phw.nhs.wales/topics/flu/

England influenza and COVID-19 surveillance:

https://www.gov.uk/government/statistics/national-flu-and-covid-19-surveillance-reports

Scotland seasonal respiratory surveillance:

https://beta.isdscotland.org/find-publications-and-data/population-health/covid-19/weekly-national-seasonal-respiratory-report/

Northern Ireland influenza surveillance:

https://www.publichealth.hscni.net/directorate-public-health/health-protection/seasonal-influenza

European Centre for Communicable Disease:

http://ecdc.europa.eu/

European influenza information:

http://flunewseurope.org/

Advice on influenza immunisation (for NHS Wales users)

http://nww.immunisation.wales.nhs.uk/home

For further information on this report, please email Public Health Wales using: surveillance.requests@wales.nhs.uk