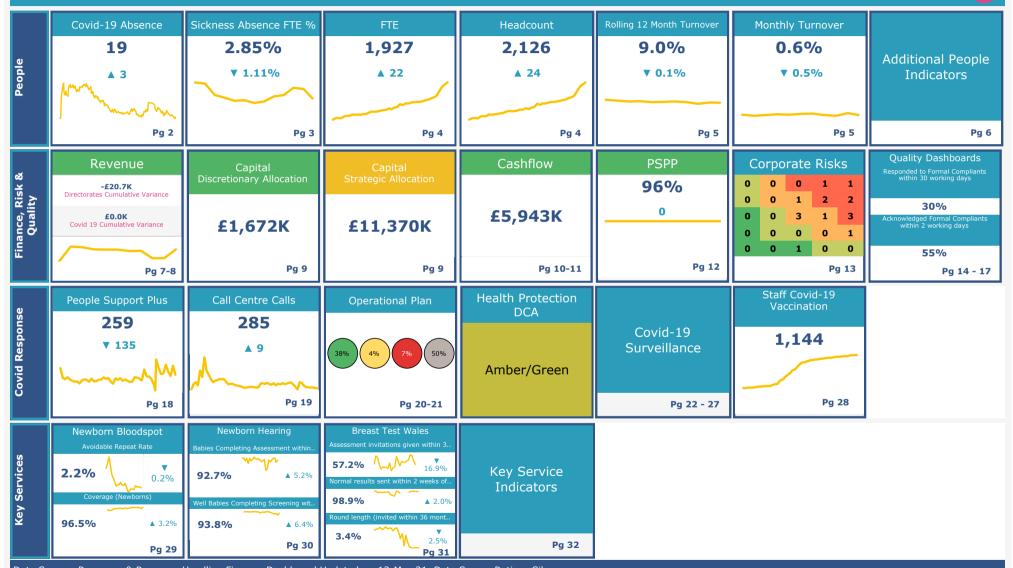
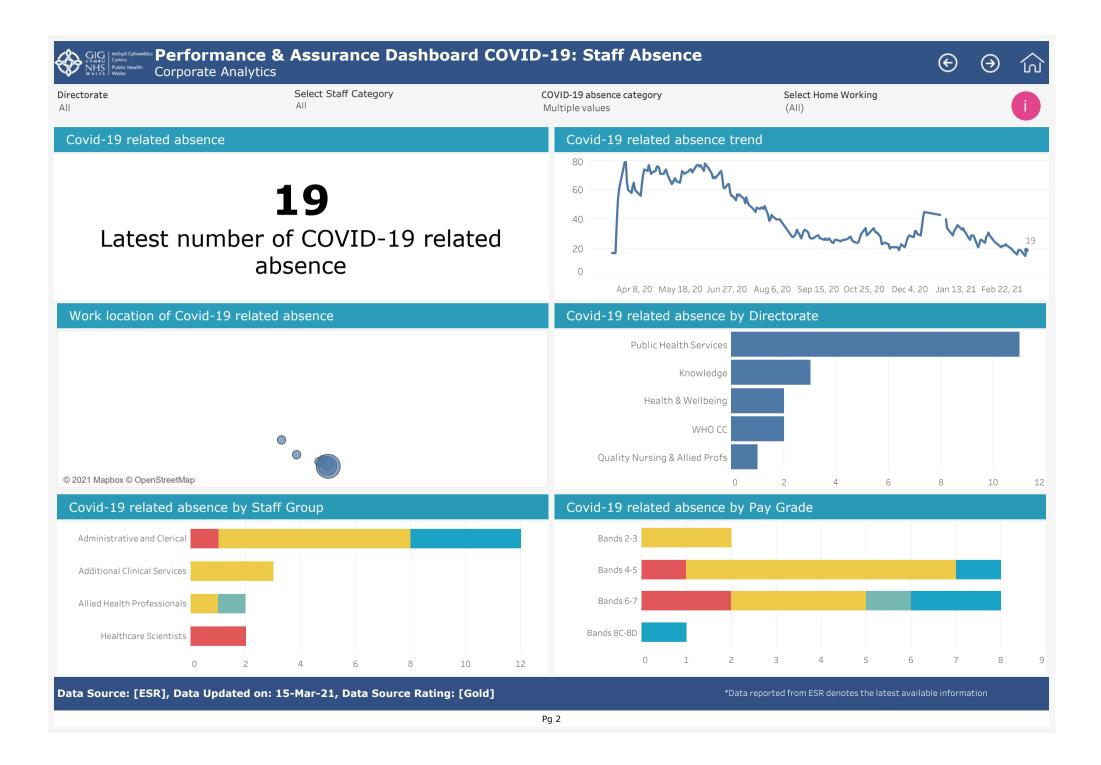
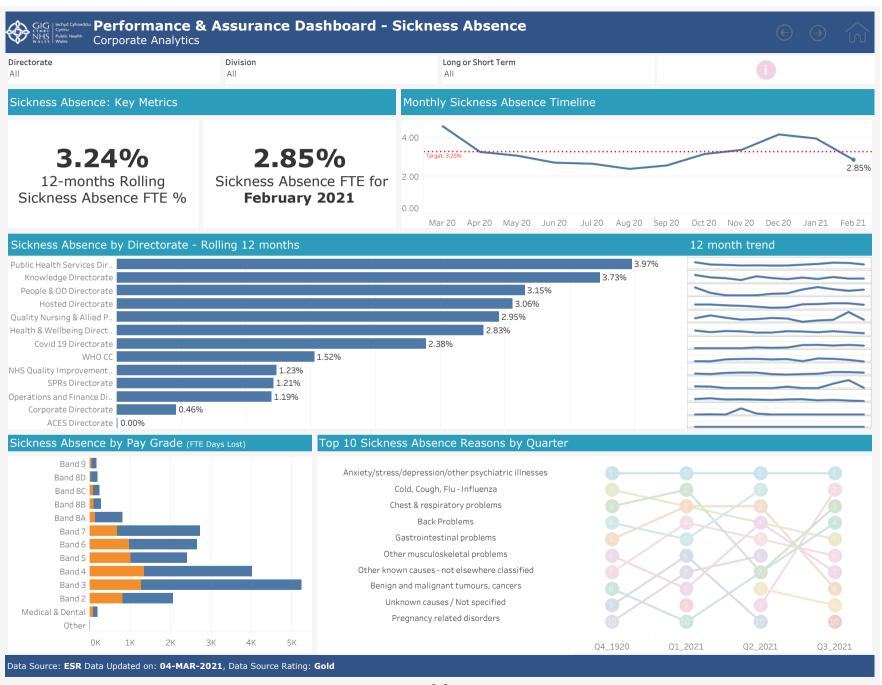
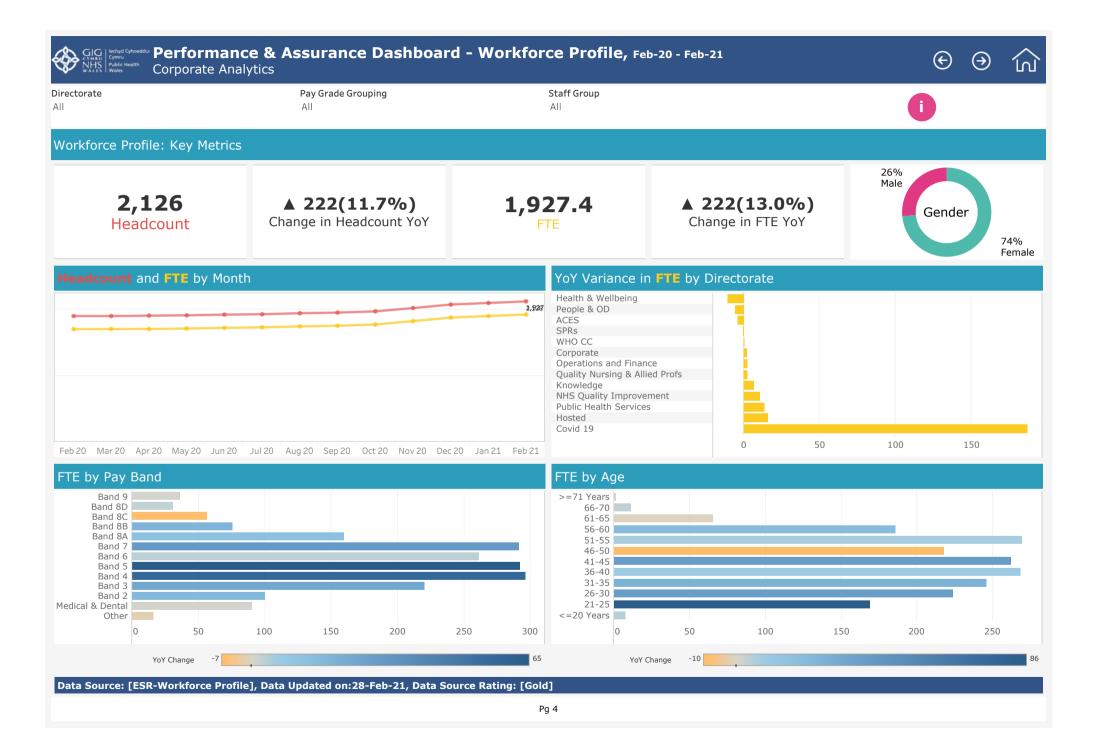
GIG | Methyd Cybroddia | Performance & Assurance Dashboard - Landing Page | Nation | Page | P

Headline Figures







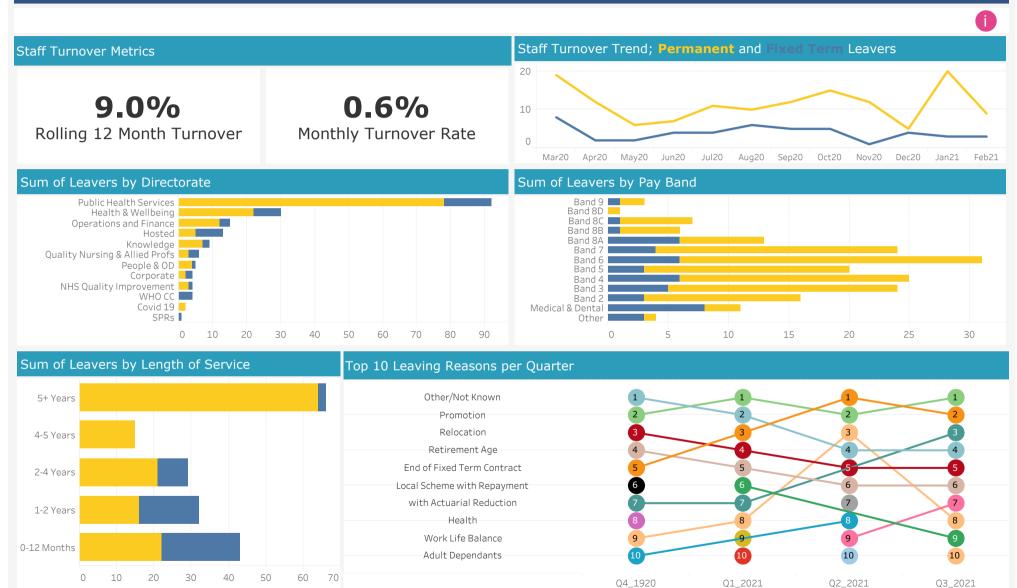












GIG | Recommendation | Performance and Assurance Dashboard - Additional Indicators | Corporate Analytics







People Indicators

People & OD Additional Indicators

>10% outside tar	get V	Within 10% of targe	et On	target	Not applicable
Indicator		Time	eframe		Target Source (as relevant)
Time to Hire	Target	Dec-20	Jan-21	Feb-21	
Time from vacancy requested to conditional offer letter issued (days)	44	37.1	44.0	Not available	NWSSP Target
Statutory and Mandatory Training	Target	Dec-20	Jan-21	Feb-21	
Training Compliance with core competencies	95%	85.44%	85.50%	85.96%	Internal Target
Training Compliance including extended competencies		82.93%	83.38%	83.75%	
Appraisals	Target	Dec-20	Jan-21	Feb-21	
My Contribution Appraisal completed within previous 12 months	85%	71.60%	70.55%	69.47%	WG Target
Medical Revalidation Appraisal completed within previous 15 months			Not available *		
Combined Appraisal % (under review)			Not available		
COVID 19 Workforce Risk Assessment		Dec-20	Jan-21	Feb-21	
Risk Assessment Score recorded in ESR		62.93%	54.02%	43.74%	Internal Target

^{*} The re-commencement of Medical Revalidation Appraisals has been delayed until 01 April 2021 due to COVID-19

GIG | ledhyd Cyhoeddu: Performance and Assurance Dashboard - Finance: Revenue Corporate Analytics





Directorate All

Division All

Financial Position on February 2021

-£21K Surplus

Cumulative Reported Position

Previous Month Reported Position -£36K Surplus

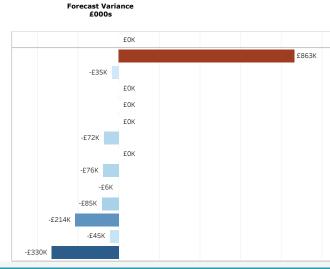


Directorate Position

Yearend Forecast Variance as of February 2021

Directorate1	Annual Budget £000s	Cumulative Budget £000s	Cumulative Actual £000s	Cumulative Variance £000s		iance
Covid 19 Directorate	£39,884K	£39,884K	£39,884K		£0K	
Central Budgets Directorate	-£140,952K	-£126,699K	-£125,736K			£963K
Population Health Directorate	£1,000K	£640K	£640K		£0K	
ACE's Hub Directorate	£0Κ	£2K	£2K		£0K	
Hosted Directorate	£0K	-£4,390K	-£4,390K	£0K		
WHO Collaborating Centre	£2,400K	£2,199K	£2,180K	-£19K		
Board and Corporate	£2,133K	£1,950K	£1,894K	-£57K		
Public Health Services Directorate	£55,338K	£50,099K	£50,038K	-£61K		
Quality Nursing & Allied Health Professionals	£2,206K	£1,993K	£1,928K	-£65K		
People & Organisational Development	£1,547K	£1,401K	£1,334K	-£67K		
Operations and Finance Directorate	£8,880K	£8,099K	£8,011K	-£87K		
Improvement Cymru	£3,767K	£3,336K	£3,217K	-£119K		
Knowledge Directorate	£4,044K	£3,675K	£3,519K	-£156K		
Health & Wellbeing Directorate	£19,752K	£17,812K	£17,459K	-£353K		



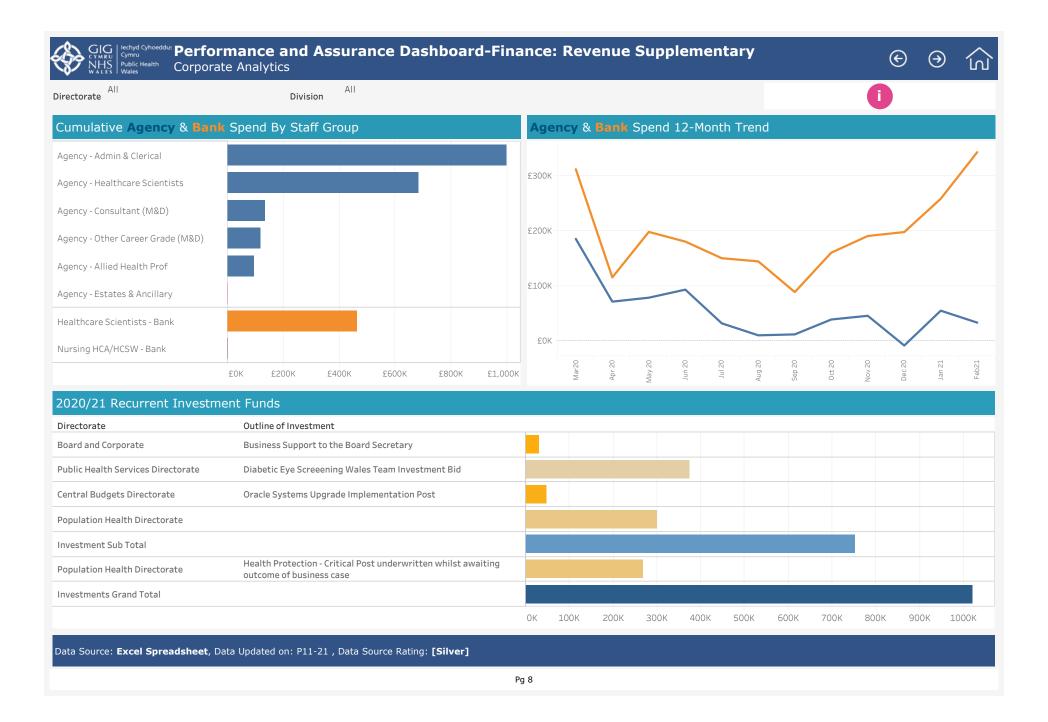


Key Financial Risk

Likelihood Risk

COVID-19 anticipated allocation Low £10.611K

Data Source: Oracle Qlikview, Data Updated on: P11-21, Data Source Rating: [Gold]









Measure Names YTD Spend

Purchase Orders Committed 2020/21 Allocation

Capital Allocation

£11,370K Strategic Allocation

YTD Spend: £9,979K PO Committed: £375K £1,672K

Discretionary Allocation

YTD Spend: £711K PO Committed: £772K

Capital Allocation Breakdown

Fund	Scheme					
Strategic	Imperial Park 5			£	4,671K	£3,989K
	Hot Labs & Laboratory Resilience		£1,731K	£375K	£2,393K	
	Imperial Park 5 - Contingency		£803K			
	COVID 19 PerkinElmer Platforms & Reagents	£740K	£740K			
	COVID 19 Cepheid Systems	£718K	£718K			
	COVID 19 MAST Seegere	£666K	£666K			
	Collaborative LINC	£470K	£632K			
	COVID 19 Eplex	£553K	£553K			
	NextSeq 550 Sequencing System	£44	17K			
	COVID 19 MAST 3 x Microlab Startlet	£429K £42	9К			
Discretionary	IT requirements / replacement	£574K	£806K			
	Microbiology	£301K				
	CSIMS Cervical information system NHAIS replacement	£245K £281K				
	Screening	£136K				
	Contingency Contingency	£63K				
	Collabs LINC Network	£58K				
	Estates Matrix Heating system control mechanism	£27K				

Data Source: Excel Spreadsheet, Data Updated on: P11-21, Data Source Rating: [Silver]





Performance and Assurance Dashboard - Finance: SOFP and Balance Sheet





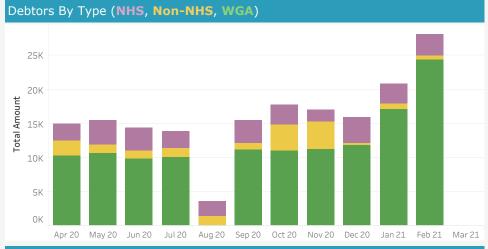
Debtor Type NHS Debtors

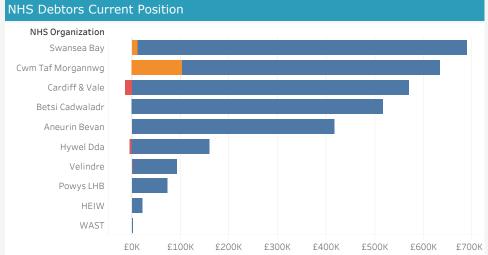
Non NHS Debto.. WGA Debtors

Aging Bucket > 15 weeks

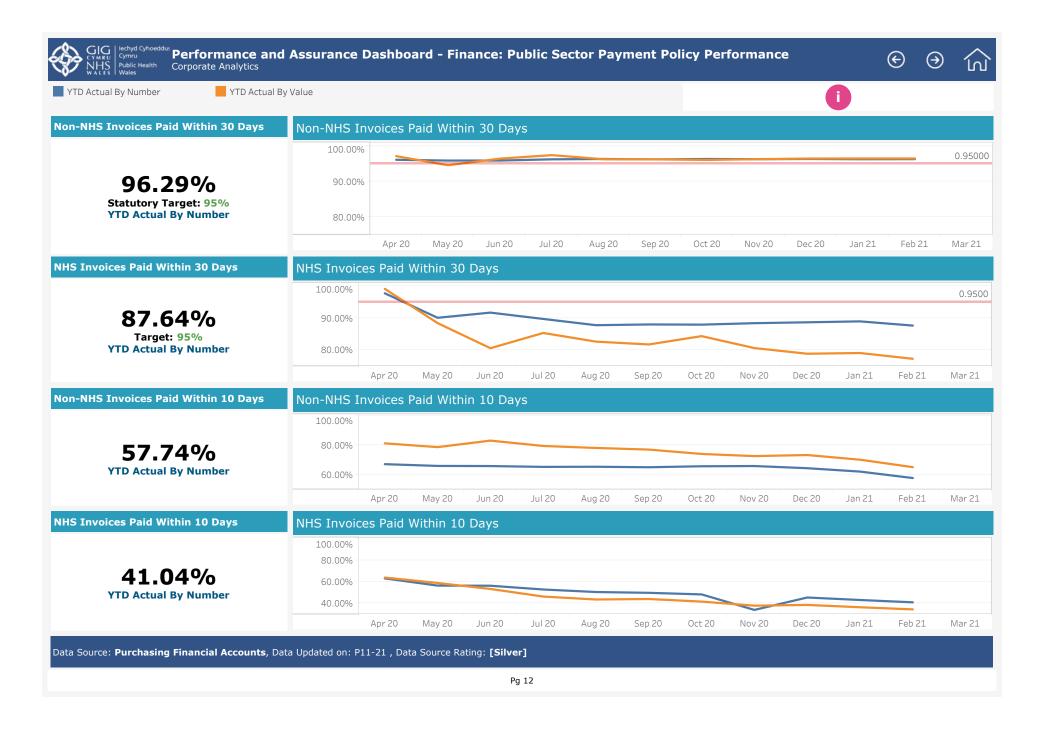
> 10 weeks < 15.. < 10 weeks

Statement of Finan	icial Position (Balance Sh	neet)		
Sub-Category	Туре	Opening Balance £00	Movement £000s	Closing Balance £00
Non-Current Assets	Trade and other receivables	0	240	0
	Property, plant and equipment	11,941	20,385	11,941
	Intangible assets	1,334	1,044	1,334
	Non-Current Assets Sub total	13,275	21,669	13,275
Current Assets	Inventories	866	9,930	866
	Trade and other receivables	14,379	39,736	14,379
	Cash and cash equivalents	8,819	5,943	8,819
	Assets Sub total	24,064	55,609	24,064
Total Assets	Total Assets	37,339	77,278	37,339
Total Assets Less Current Liabilities	Total Assets Less Current Liabilities	17,235	25,804	17,235
Total Assets Employed	Total Assets Employed	14,563	22,562	14,563
Taxpayer's Equity	PDC	13,444	21,367	13,444
	Retained earnings	609	628	609
	Revaluation reserve	510	567	510
Total Taxpayer'S Equity	Total Taxpayer'S Equity	14,563	22,562	14,563





Data Source: Financial Accounts Reports, Data Updated on: P11-21, Data Source Rating: [Silver]



Performance & Assurance Dashboard - Corporate Risk Report Corporate Analytics







Month on Month Variance - If empty then there is no change to exposure scores

Cor	Corporate RISK Matrix - Likelihood x Consequence = Exposure									
		1 Negligible	2 Minor	3 Moderate	4 Major	5 Critical				
5	Almost Certain	0	0	0	1	1				
4	Likely	0	0	1	2	2				
3	Possible	0	0	3	1	3				
2	Unlikely	0	0	0	0	1				
1	Highley Unlikely	0	0	1	0	0				

Corporate Risks: Current Exposure against Target Exposure New Risk There is a risk that Public Health Wales will be unable to effectively manage Putting Things Right issues, includi.. CR_3 Bowel Screening Programme participants will have a delayed diagnosis of bowel cancer and increased wait for c.. CR_4 DESW is unable to provide an accurate and quality-assured programme to the diabetic population of Wales, and.. CR_22 There is a risk that we won't deliver services that are of a high quality, effective and safe in the context of Covid . CR_9 Public Health Services will fail to recruit and retain sufficient medical microbiologists to be able to run an optim.. CR 25 There will be insufficient staff to deliver the Operational Plan including prioritisation of the Health Protection R.. CR_12 There is a risk of unrecognised non-Covid infections threat to the population CR_16 There is a risk that Public Health Wales will be unable to deliver a critical service to the public CR_18 There is a risk that one or more of the screening programmes will again have to be paused or slowed down durin. CR_6 PHW will not develop their staff in line with the strategy and aspirations of the organisation CR_19 There is a risk that the organisation will suffer a failure in service delivery CR_7 PHW will not manage the change associated with the new strategy effectively CR_1 Adverse impact of new working arrangements on staff health, well-being and resilience CR_5 Our ability to continue to respond to the pandemic could be adversely affected by high and sustained levels of si.. There is a risk that Public Health Wales staff will fail to comply fully with the requirements of the Welsh Langua.. CR_15 CR_14 There is a risk that PHW will suffer unacceptable IT failures 10 15 20 25

Data Source: [Corporate Risk Register], Data Updated on:12-Mar-21, Rating: [Silver/Bronze]



GIG | Market Control | Performance & Assurance Dashboard - Quality Dashboard, Incidents Corporate Analytics

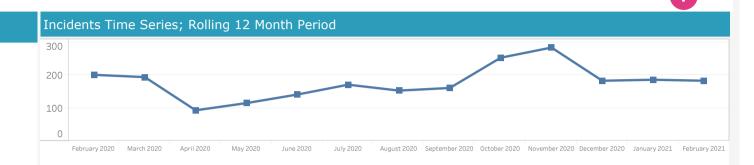


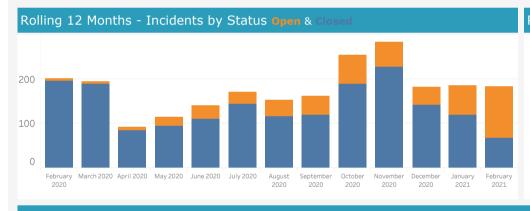


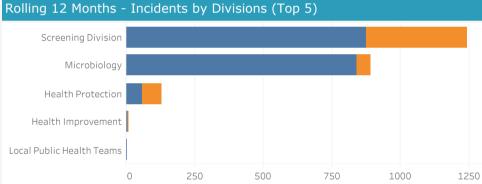


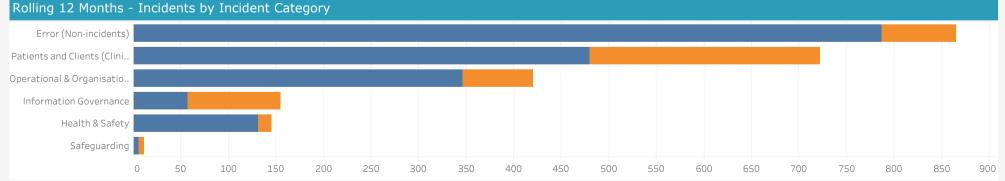
Incidents - Key Metrics

183 Incidents Reported in Feb 21











GIG | Methyd Cyfroddio Performance & Assurance Dashboard - Quality Dashboard, Serious Incidents NHS | Public Health | Corporate Analytics | Corporate Analytics



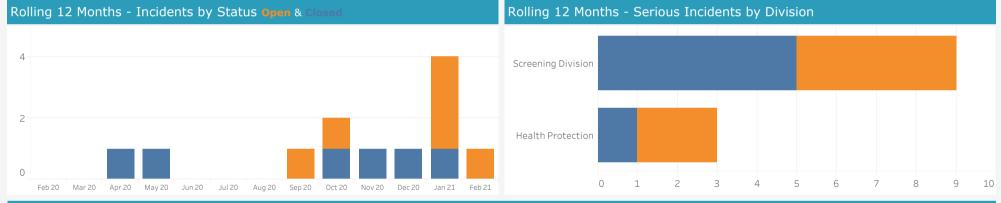


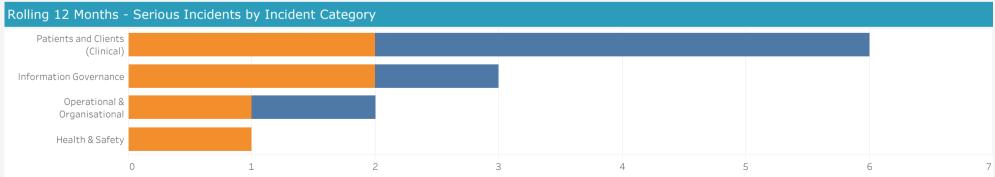


Serious Incidents & No Surprises - Key Metrics

Serious Incident(s) and/or No Surprises Reported in Feb 21















Claims and Redress - Key Metrics

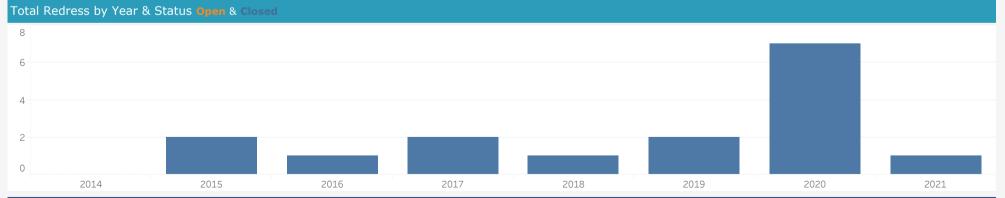
14 Confirmed Claims of which, 0 new claims were raised Feb 21

Potential Claims of which, 3 new potential claims were raised Feb 21

0 Redress Cases Received in Feb 21

0 Redress Cases Closed Feb 21





GIG | Methyd Cyfroddau Performance & Assurance Dashboard - Quality Dashboard, Formal Complaints NHS | Analic Health | Corporate Analytics | Corporate Analytics





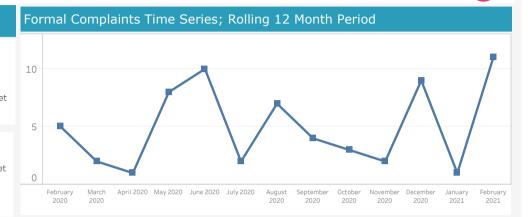


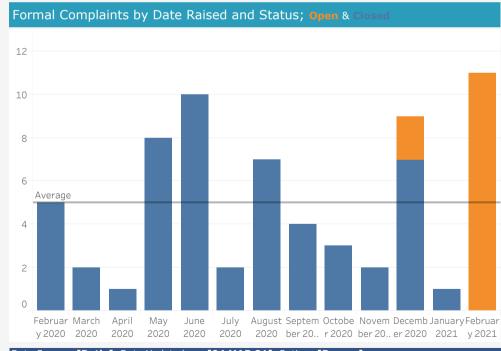
Formal Complaints - Key Metrics

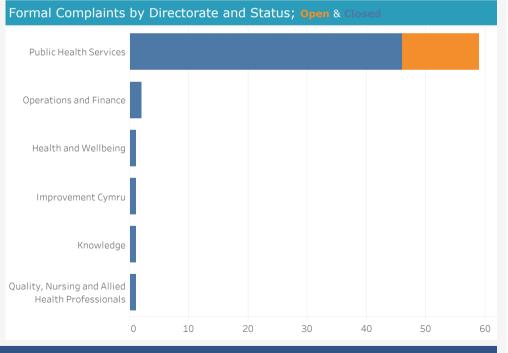
11 Formal Complaints Received in February 2021

PHW Target 30% 95% Complaints Responded to within Welsh Gov Target 30 working days

55% PHW Target Complaints Acknowledged within 95% 2 working days











GIG | Schweld Cymerd | Performance & Assurance Dashboard - Call Centre Report







Call Centre Key Metrics

285

Total Calls Answered W/C 1 March 2021

1,263

Minutes in Calls W/C 1 March 2021

Total Calls Unanswered W/C 1 March 2021

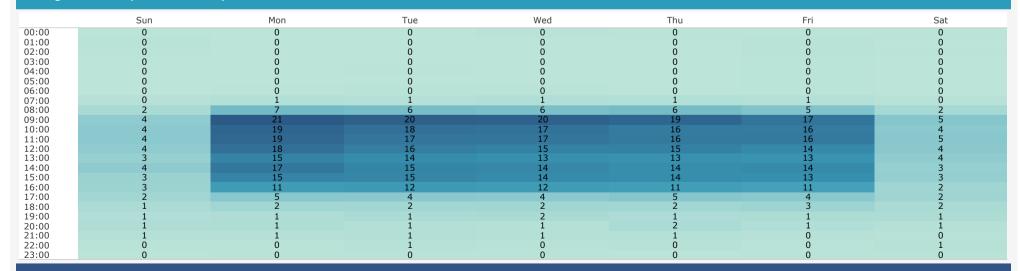
0

Total Calls Engaged W/C 1 March 2020

Call Summary 31/01/2020 - 07/03/2021 Answered Unanswered, Engaged & Forecast



Average # Calls by Time and Day



Data Source: Daisy, Data Updated: 11-Mar-21, Rating: Gold

Performance & Assurance Dashboard - Operational Plan Reporting Corporate Analytics







Priority Area

<u>リ</u>

Milestone overview	lilestone overview by Priority Area Request for Change - If this section is blank, no RFC's have been submitted									
Health Protection Response	17	1	3	25	Priority Area	Milestone R	Milestone	Change Type	Original D	Date Changed to
	0	0	0	0	Enablers	PLM_075	Digital Strategy overall approach agreed	Date Change	31 Mar 21	29 Apr 21 -
Population Health	15	0	0	0		PLM_076	Digital Strategy published	Date Change	31 Jul 21	29 Sep 21 -
	2	0	-2	0		PLM_077	Digital Strategy Delivery Plan developed	Date Change	31 Aug 21	30 Nov 21
Service Reactivation	0	0	0	6		PLM_079	Public Health Wales Outcomes work and develop draft for consideration refreshed	Suspend Milestone	31 Mar 21	Null
	-1	0	0	1		PLM_081	Public Health Wales Outcomes agreed	Suspend Milestone	30 Jun 21	Null
Organisational Learning	0	0	0	0		PLM_088	Once for Wales Concerns Management System (OfWCMS) implementation completed, subject to: finalisation of Welsh Government scope of planned im	Date Change	31 Mar 21	30 May 21
Enablers	7 -7	4	4	18		PLM_090	Recommence North Wales Our Space and revised project plan agreed	Date Change	28 Feb 21	29 Sep 21 -
Organisational Recovery	2	0	0	5	Organisational Learnin	g PLM_069	Learning Framework – trial run of processes, initial report received by Operational Board and circulated	Suspend Milestone	28 Feb 21	Null
	-1	-1	0	1	Organisational Recover	ry PLM_101	Stakeholder engagement matrix developed	Date Change	31 Dec 20	29 Apr 20

Current Date Milestones in Focus - Red and Amber Rated Milestones for the Current Period Priority Area Days till Delivery Milestone R.. Milestone -11 Organisational Learning PLM_069 Learning Framework - trial run of processes, initial report received by Operational Board and circulated Enablers PLM_090 -11 Recommence North Wales Our Space and revised project plan agreed PLM_075 Digital Strategy overall approach agreed 20 PLM_079 Public Health Wales Outcomes work and develop draft for consideration refreshed 20 Once for Wales Concerns Management System (OfWCMS) implementation completed, subject to: finalisation of Welsh PLM_088 20 Government scope of planned implementation; availability of resource to implement; access to new system; and design an.. PLM_091 20 Estates Strategy stakeholder mapping and engagement completed PLM 081 Public Health Wales Outcomes agreed 111 PLM_076 Digital Strategy published 142 PLM_077 Digital Strategy Delivery Plan developed 173 Additional dedicated Consultant in Public Health and Practitioner workforce mobilised from the National Health Protection Response Cell into the Guidance cell and new operating model in place Health Protection PLM_017 -39 Response Revised National Health Protection Response Cell Consultant in Public Health / Practitioner workforce model delivered to PLM_030 -39 resource Outbreak Control Team / specialist response and the various cells To determine, prioritise and plan key non-COVID activities and to activate and progress in the medium to long term including PLM_023 20 PLM 028 Complete a feasability study to integrate the National Contact Centre within All Wales Acute Response service -39 1 Nov 20 1 Jan 21 1 Mar 21 1 May 21 1 Jul 21 1 Sep 21

Data Source: Workstream Milestone Reporting, Data updated on:11-Mar-21, Rating: Gold Data Source: Workstream Milestone Reporting, Data updated on:, Rating: Gold

Performance & Assurance Dashboard - Operational Plan Reporting







Priority Area

RAG Status

All

Corporate Analytics



Operational Plan by RAG Status and Delivery Date Priority Area Milestone R., Milestone Days till Delivery Enablers PLM 109 Review and reconfigure year one actions to deliver the People Strategy – the Organisational Workforce. -128 PLM 112 Results of Tell Us How You Are Doing available and shared -116 -52 PLM 083 Finalise the implementation plan in response to Internal Audit Advisory Report on Governance comple.. 0 0 PLM 085 Change process and decision making framework for Operational Plan developed -104 PLM 089 Undertake review of estate requirements to support delivery of Operational Plan and future ways of w... -101 PLM_095 Present findings and recommendations from Strategic Communications and Engagement Review to Bo.. 20 -101 PLM 107 Complete mapping of workforce to inform workforce planning PLM_108 Resourcing and Recruitment plans developed and implementation commenced -101 PLM_113 -41 Organisational level action plan developed and approved PLM_117 -101 Virtual 'WEND' resources live PLM_118 -41 Full schedule of statutory and mandatory training complete and live PLM_110 -98 Ensure plans are in place to implement all organisational workforce plan actions PLM 111 -98 Ensure People and Organisational Development structure is in place to support and monitor plans PLM 082 Review of the current decision making framework undertaken- to include clarification of route of escal.. 50 PLM 084 -11 Revised decision making framework for the Acquisition and Management of IT assets developed PLM 114 Plan for ongoing engagement is developed with the Wellbeing and Engagement Partnership Group, inc.. -70 PLM_078 Performance and Assurance Dashboard (V2) launched -56 PLM 094 1 Review of capacity to re-commence 0365 programme completed PLM_115 -39 Publish Gender Pay Gap Report PLM 116 -39 Publish Annual Equality Report and Workforce Report PLM_119 Additional learning programme approved and live -39 PLM 090 -11 Recommence North Wales Our Space and revised project plan agreed PLM_075 20 Digital Strategy overall approach agreed PLM_079 20 Public Health Wales Outcomes work and develop draft for consideration refreshed PLM_087 50 Quality and Improvement Strategy approved and year one of the implementation plan implemented PLM_088 20 Once for Wales Concerns Management System (OfWCMS) implementation completed, subject to: final. PLM_091 20 Estates Strategy stakeholder mapping and engagement completed PLM 080 Performance and Assurance Dashboard (V3) launched 34 PLM_086 50 Integrated Governance Model agreed and year one of the implementation plan implemented PLM 092 State of the Estate report completed 81 . Minimum Today 1 Dec 20 1 Mar 21 1 Jun 21 1 Sep 21 1 Dec 21

Data Source: Workstream Milestone Reporting, Data updated on:11-Mar-21, Rating: Gold Data Source: Workstream Milestone Reporting, Data updated on:, Rating: Gold






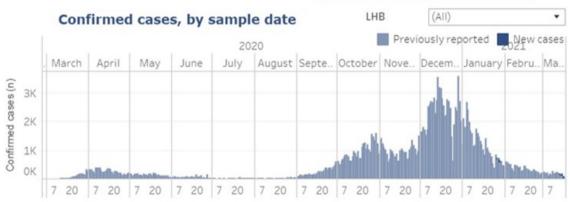


COVID-19 Surveillance: Cases

Data correct as of 17 March 2021

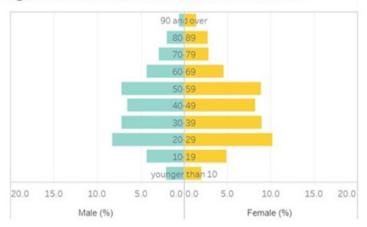
Data extracted from Public Health Wales Rapid COVID-19 surveillance tool (publicly available).





Some tests may take longer to be completed, therefore, the number of cases in the last 5 days should be treated as provisional. Sample dates prior to the 18th of March are less reliable.

Age and sex distribution of confirmed cases



Confirmed cases, by Local Health Board of residence

	New	Cumulative
Aneurin Bevan University Health Board	43	40,854
Betsi Cadwaldr University Health Board	104	33,981
Cardiff and Vale University Health Board	42	32,882
Cwm Taf Morgannwg University Health Board	35	40,188
Hywel Dda University Heath Board	22	15,702
Powys Teaching Health Board	7	4,067
Swansea Bay University Health Board	31	28,414
Unknown	3	1,859
Wales total	287	197,947
Resident outside Wales	10	9,290

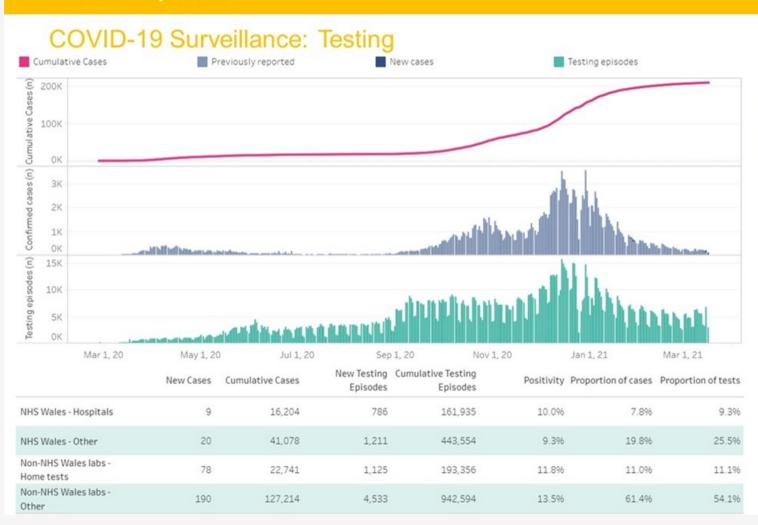
GIG | Methyd Cyfrodd Performance and Assurance Dashboard - Covid-19 Surveillance Corporate Analytics







COVID-19 Response



Data correct as of 17 March 2021

Data extracted from Public Health Wales Rapid COVID-19 surveillance tool (publicly available).

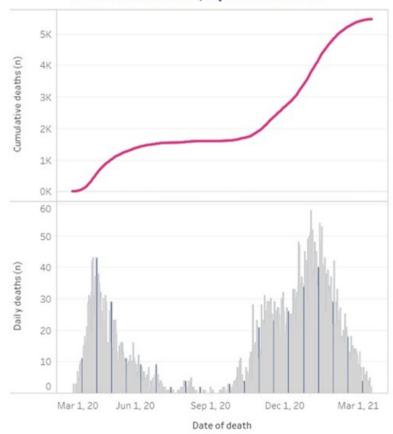






COVID-19 Surveillance: Suspected deaths in lab confirmed cases

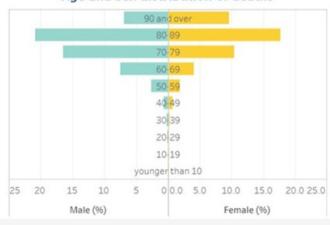
Timeline of deaths, by date of death



Cumulative deaths, by Health Board of residence

Deaths
950
914
783
1499
470
62
778
11
5467

Age and sex distribution of deaths



Data correct as of 17 March 2021

Data extracted from Public Health Wales Rapid COVID-19 surveillance tool (publicly available).

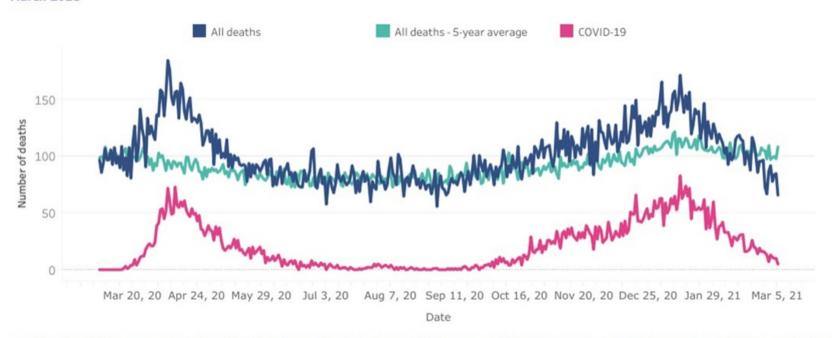






COVID-19 Surveillance: ONS mortality data for Wales

Daily number of deaths occurring, all deaths, COVID-19 deaths (any mention) and 5-year average (2015-2019), Wales, 2 March 2020 to 5 March 2021



Updated weekly Data correct as of 18 March 2021

Data extracted from Public Health Wales Rapid COVID-19 surveillance (publicly available).

Provisional figures to Week 9 2021 for Welsh residents have been produced using data provided by ONS to Public Health Wales. This analysis is based on date the death occurred rather than registered. The analysis requires the joining of weekly and daily data using NHS numbers. Figures may differ slightly between those published by ONS due to the use of different extracts of the data at different time periods. Data is therefore subject to change as more information is received. COVID-19 was identified using ICD-10 codes U07.1 and U07.2. COVID-19 (any mention) refers to deaths that had COVID-19 mentioned anywhere on the death certificate, whether as underlying cause or not.





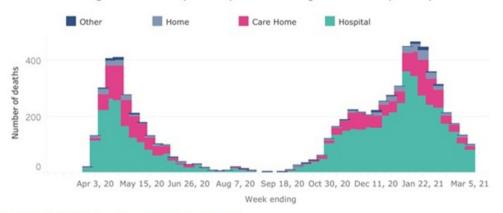


COVID-19 Surveillance: ONS mortality data for Wales

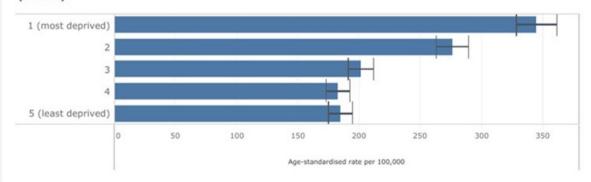
Number of deaths by age group and sex, all deaths and COVID-19 deaths (any mention), Wales, Week 1 2020 to week ending 5 March 2021 (Week 9)



Weekly number of deaths registered by place of occurrence, COVID-19 deaths (any mention), Wales, week ending 13 March 2020 (Week 11) to week ending 5 March 2021 (Week 9)



Age-standardised mortality rates by deprivation fifth, COVID-19 deaths (any mention), Wales, Week 1 2020 to week ending 5 March 2021 (Week 9)



Data updated weekly Data correct as of 18 March 2021

Data extracted from Public Health Wales Rapid COVID-19 surveillance tool (publicly available).

Performance and Assurance Dashboard - Covid-19 Surveillance Corporate Analytics Corporate Analytics







COVID-19 Response

COVID-19 Surveillance: Vaccination

Weekly summary

The below weekly summary shows total doses of Coronavirus vaccine administered by health board, and is updated every Thursday.

As at the week ending 14 March 2021, a total of 1,393,792 doses of COVID-19 vaccine were given in Wales and recorded in the COVID-19 Welsh Immunisation System.

Of the 1,393,792 doses given nationally, 1,128,823 were first doses and 264,969 were second doses.

Data entry at time of reporting will be incomplete and the number of people actually vaccinated will be higher. The figures below represent a weekly snapshot in activity recorded electronically. Ongoing data entry for vaccinations already given will feed through into future weekly updates.

Summary by health board/trust of vaccination

Total doses
278,365
319,640
191,367
186,513
169,884
68,207
170,469
157
9,025
165
1,393,792

Summary by health board of residence

Local Health Board Residence	Total doses
Aneurin Bevan University Health Board	279,401
Betsi Cadwaladr University Health Board	311,534
Cardiff and Vale University Health Board	191,055
Cwm Taf Morgannwg University Health Board	188,893
Hywel Dda University Health Board	170,367
Powys Teaching Health Board	63,265
Swansea Bay University Health Board	167,215
Unknown	4,645
Wales Total	1,376,375

^{&#}x27;Unknown' indicates where vaccination records contained incomplete vaccinator or clinic details.

Data presented here give numbers of vaccinations given in Wales and recorded electronically, the actual numbers of vaccinations given will be higher due to ongoing data entry. The figure in the first table above includes 17,417 people who received their vaccination in Wales, but who were resident outside of

Data source: Welsh Immunisation System (WIS) as at 8am 17/03/2021.

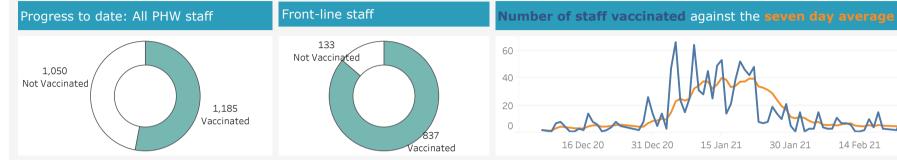
Performance & Assurance Dashboard - Staff Covid VaccinationCorporate Analytics

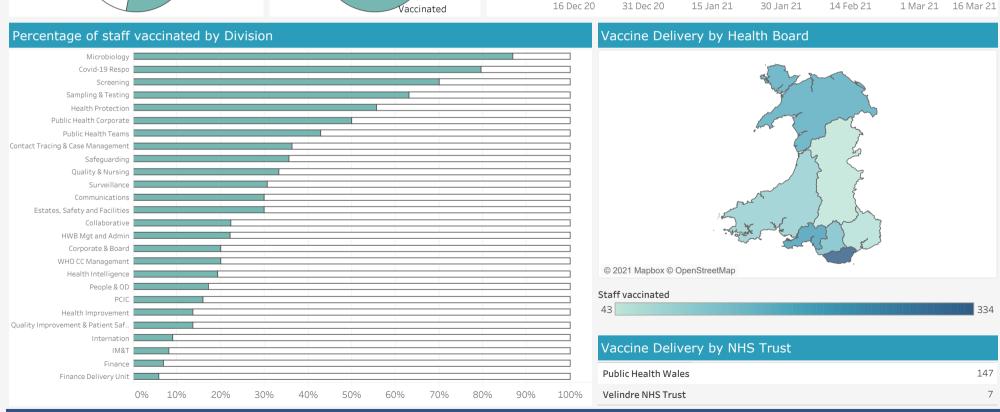




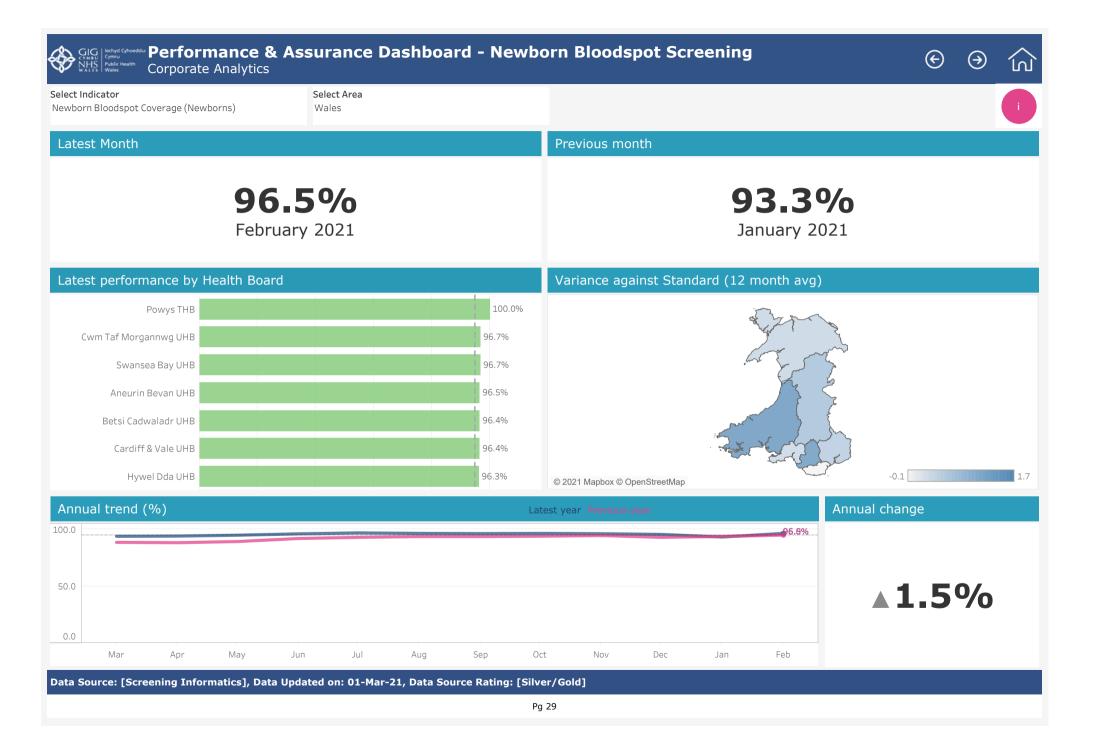


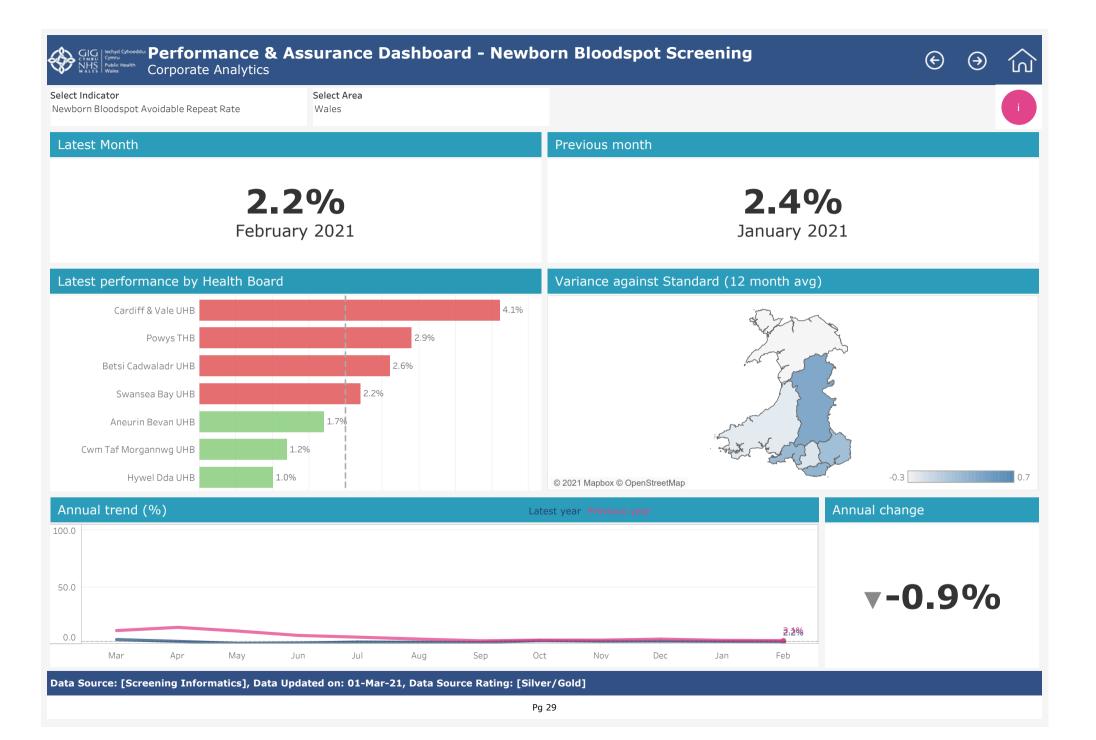






Data Source: ESR and WIS Data Updated on: 15-MAR-2021, Data Source Rating: Silver





Performance & Assurance Dashboard - Newborn Hearing Screening Corporate Analytics







Select Indicator
Well Babies Completing Screening within 4 weeks

Latest Month

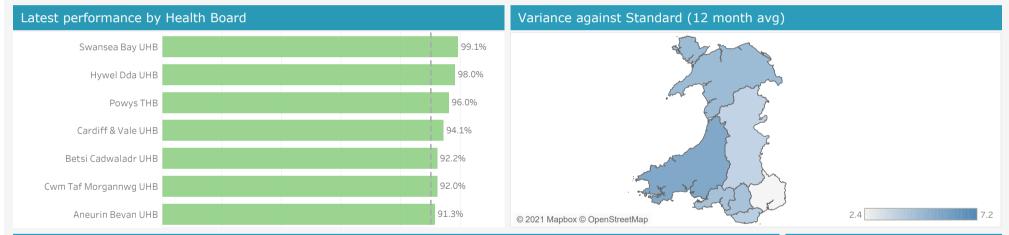
Select Area Wales

j

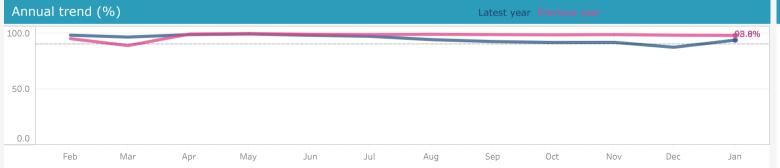
93.8%

January 2021

87.4% December 2020



Previous month



Annual change

v-4.2%

Data Source: [Screening Informatics], Data Updated on: 01-Mar-21, Data Source Rating: [Silver/Gold]



Latest Month

GIG | Mark Performance & Assurance Dashboard - Newborn Hearing Screening Corporate Analytics







Select Indicator Babies Completing Assessment within 3 Months Select Area Wales

Previous month

92.7% January 2021 87.5%

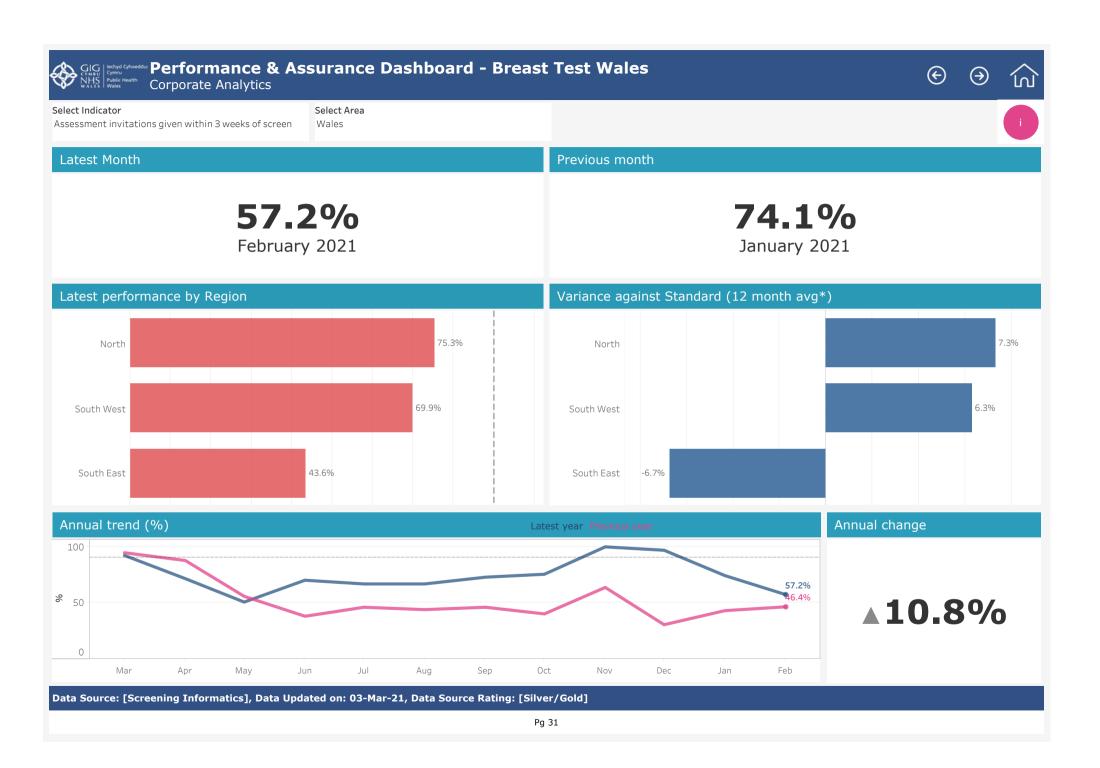
December 2020

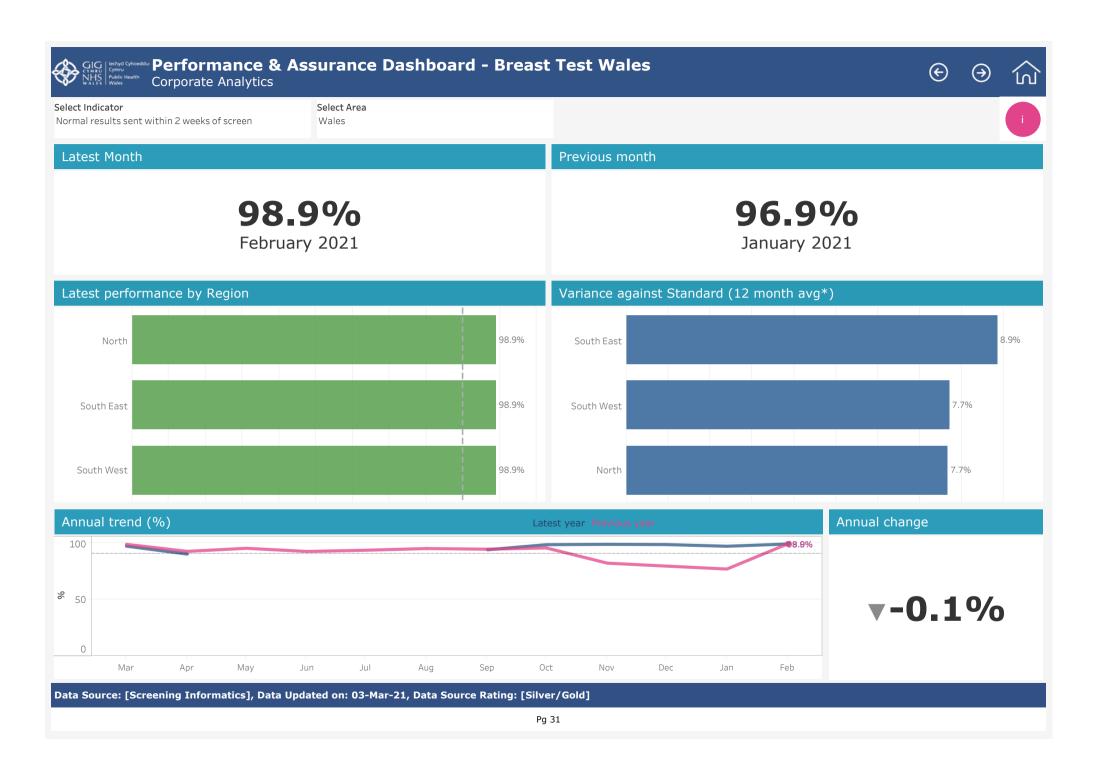
Latest performance by Health Board

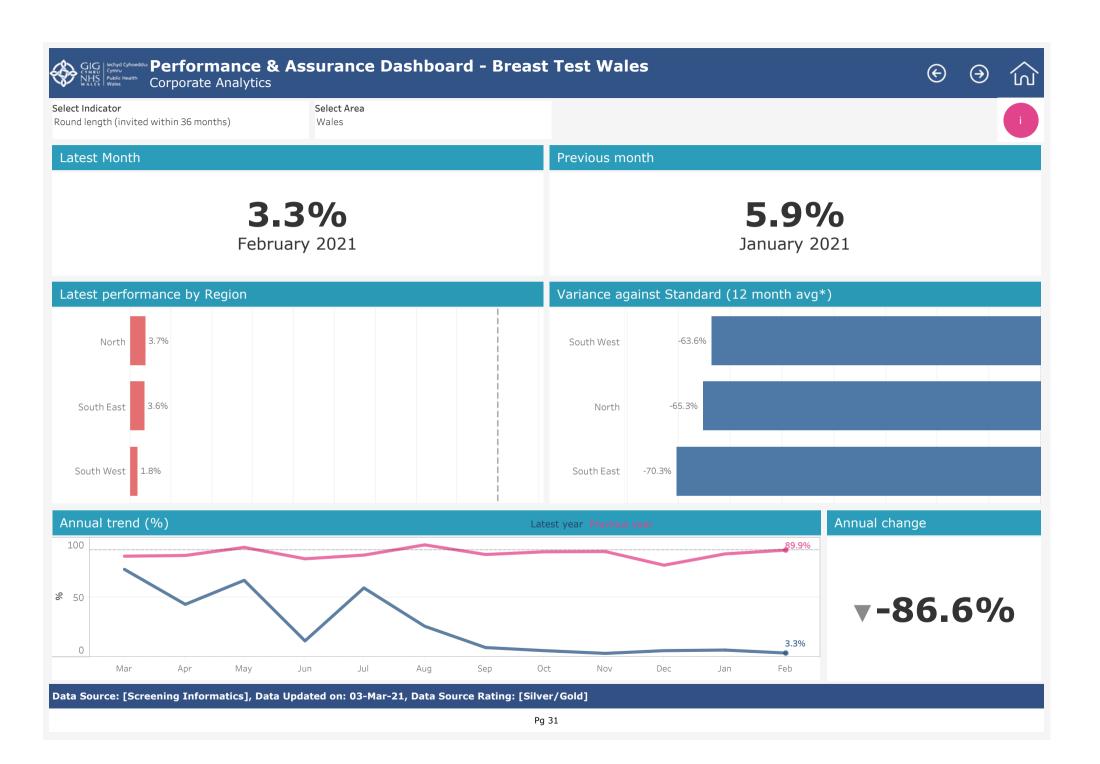
Variance against Standard (12 month avg)



Data Source: [Screening Informatics], Data Updated on: 01-Mar-21, Data Source Rating: [Silver/Gold]







GIG | Redynd Cyfrondial Performance and Assurance Dashboard - Additional Indicators | Corporate Analytics | Co



Key Service Indicators

Performance Dashboard - Additional Indicators								
>10% outside target Within 10% of	of target	Achieving targe	et Not	applicable				
Indicator		Time	frame					
Cervical Screening Wales		Dec						
Waiting time from sample being taken to screening test result being sent (4 weeks)	95%	96.0%	86.9%	93.6%				
Bowel Screening Wales								
Coverage	61.4%	58.1%	59.3%					
Waiting time for index colonoscopy ²	70%	29.1%	9.9%	Not available				
Abdominal Aortic Aneurysm Screening Wales								
Small AAA surveillance uptake	90%	76.3%	64.3%	79.2%				
Medium AAA surveillance uptake	90%	81.7%	80.0%	50.0%				
Diabetic Eye Screening Wales								
Coverage-Reported Result in the Last 12 Months	72.4%	14.2%	11.3%	9.1%				
Results Letters Printed Within 3 Weeks of Screen Date	85%	99.7%	99.8%	100.0%				
Vaccination and Immunisation	Target ¹							
Influenza vaccination uptake among those aged 65+	69.7%	at 1 April 2020 69.4%	at 30 Nov 2020 71.9%	at 27 Feb 2021 76.5%				
Influenza vaccination uptake among the under 65s in high risk groups	45.0%	44.1%	40.7%	51.0%				
Influenza vaccination uptake among pregnant women	75.7%	Reported annually	Reported annually	Not available				
Influenza vaccination uptake among healthcare workers	57.7%	58.7%	50.2%	65.2%				
Influenza vaccination uptake among Public Health Wales staff	N/A	Not available	55.8%	60.1%				
Influenza vaccination uptake among Public Health Wales front line staff	75%	Not available	55.1%	62.7%				
Percentage of children who received 3 doses of the '6 in 1' vaccine by age 1	95.0%	Q1 20/21 96.2%	Q2 20/21 95.8%	Q3 20/21 95.2%				
Percentage of children who received two doses of the MMR vaccine by age 5	95.0%	92.4%	92.0%	92.1%				
Healthcare Associated Infections		Dec						
Clostridium difficile rate (per 100,000 population)	25	23.3	21.0	27.8				
Staph aureus bacteraemia rate (per 100,000 population)	20	26.3	28.5	25.3				
E. Coli bacteraemia rate (per 100,000 population)	67	51.0	54.4	50.3				
Klebsiella sp bacteraemia rate (per 100,000 population)	10% annual	22.1	26.3	17.0				
P. aeruginosa bacteraemia rate (per 100,000 population)	reduction	3.4	3.8	2.9				

^{1.} Data reported against 2020/21 targets, or where a performance trajectory has been agreed to facilitate reaching the target, the trajectory has been used as defined within the IMTP 2020-2023.

2. Bowel Screening Waiting time for index colonoscopy refers to the percentage of participants found fit for colonoscopy/flexi-sig are offered their procedure appointment up to and including 28 calendar days from date they phone to book an SSP appointment.